SIEMENS

Data sheet

3LD5620-0TK13

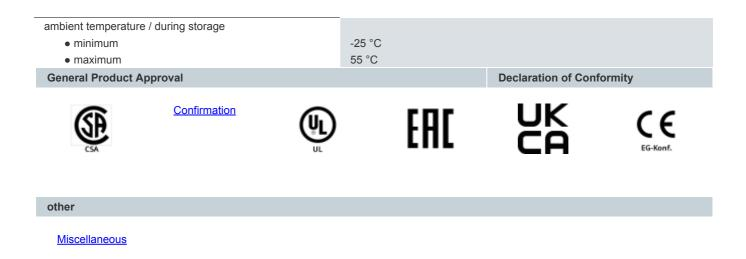


SENTRON, Molded case switch 3LD5 UL, Emergency switching-off, 3-pole, certified according to UL489 UL60947-4-1 and IEC60947-3, UL: 125A, SCCR 65kA at 480VAC, Operating power at 480VAC 3-phase: 75hp, IEC: 125A, Operating power at AC-23A at 400V: 55kW, front-mounted, rotary operating mechanism, red/yellow, 4-hole mounting of the handle, incl. terminal covers for the infeed side

Model		
product brand name	SENTRON	
product designation	3LD UL switch disconnector	
design of the product	EMERGENCY-STOP switch	
display version / for switch position indicator manual operation	1 ON - 0 OFF	
type of switch	front mounted	
design of the actuating element	selector switch	
color / of the actuating element	red	
design of handle	rotary operating mechanism, red/yellow	
type of the driving mechanism / motor drive	No	
General technical data		
number of poles	3	
size of switch disconnector	3	
mechanical service life (switching cycles) / typical	100 000	
electrical endurance (switching cycles)		
• at AC-23 A / at 690 V	6 000	
operating frequency / maximum	50 1/h	
degree of pollution	3	
Voltage		
insulation voltage / rated value	690 V	
surge voltage resistance / rated value	6 kV	
Protection class		
protection class IP	IP65	
degree of protection NEMA rating	1, 3R, 4X, 12	
protection class IP / on the front	IP65	
Dissipation		
power loss [W] / for rated value of the current / at AC / in hot operating state / per pole	36 W	
Current		
operational current / rated value	125 A	
operational current		
 at 40 °C / rated value 	125 A	
 at 45 °C / rated value 	125 A	
 at 50 °C / rated value 	125 A	
 at 55 °C / rated value 	125 A	
 at AC / rated value 	125 A	
Main circuit		

 at AC-21 / at 690 V / rated value 	125 A
 at AC-21 A / at 240 V / rated value 	125 A
 at AC-21 A / at 400 V / rated value 	125 A
 at AC-21 A / at 440 V / rated value 	125 A
• at AC-23 A / at 400 V / rated value	125 A
operating power	
 at AC-23 A / at 240 V / rated value 	37 kW
 at AC-23 A / at 440 V / rated value 	55 kW
 at AC-23 A / at 690 V / rated value 	45 kW
 at AC-3 / at 240 V / rated value 	37 kW
 at AC-3 / at 400 V / rated value 	55 kW
 at AC-3 / at 690 V / rated value 	37 kW
Auxiliary circuit	
number of CO contacts / for auxiliary contacts	0
number of NC contacts / for auxiliary contacts	0
number of NO contacts / for auxiliary contacts	0
operating voltage / of auxiliary contacts / at AC / maximum	500 V
	10 A
continuous current / of the auxiliary contact / rated value insulation voltage / of the auxiliary switch / rated value	500 V
	500 V
Suitability	
suitability for use	
main switch	Yes
 switch disconnector 	Yes
 EMERGENCY OFF switch 	Yes
 safety switch 	Yes
maintenance/repair switch	Yes
Product details	
product feature / can be locked into OFF position	Yes
accessories	
product extension / optional	
 motor drive 	No
	No
voltage trigger	
	No
 voltage trigger number of connectable NC contacts / for auxiliary contacts / attachable / maximum number of connectable NO contacts / for auxiliary contacts 	No
voltage trigger number of connectable NC contacts / for auxiliary contacts / attachable / maximum number of connectable NO contacts / for auxiliary contacts / attachable / maximum	No 3 3
 voltage trigger number of connectable NC contacts / for auxiliary contacts / attachable / maximum number of connectable NO contacts / for auxiliary contacts 	No 3
voltage trigger number of connectable NC contacts / for auxiliary contacts / attachable / maximum number of connectable NO contacts / for auxiliary contacts / attachable / maximum number of connectable CO contacts / for auxiliary contacts	No 3 3
voltage trigger number of connectable NC contacts / for auxiliary contacts / attachable / maximum number of connectable NO contacts / for auxiliary contacts / attachable / maximum number of connectable CO contacts / for auxiliary contacts / attachable / maximum	No 3 3 0
voltage trigger number of connectable NC contacts / for auxiliary contacts / attachable / maximum number of connectable NO contacts / for auxiliary contacts / attachable / maximum number of connectable CO contacts / for auxiliary contacts / attachable / maximum number of bracket locks / maximum	No 3 3 0 3
voltage trigger number of connectable NC contacts / for auxiliary contacts / attachable / maximum number of connectable NO contacts / for auxiliary contacts / attachable / maximum number of connectable CO contacts / for auxiliary contacts / attachable / maximum number of bracket locks / maximum hasp thickness / of the bracket locks	No 3 3 0 3
• voltage trigger number of connectable NC contacts / for auxiliary contacts / attachable / maximum number of connectable NO contacts / for auxiliary contacts / attachable / maximum number of connectable CO contacts / for auxiliary contacts / attachable / maximum number of bracket locks / maximum number of bracket locks / maximum hasp thickness / of the bracket locks Short circuit conditional short-circuit current / with line-side fuse protection	No 3 3 0 3 5 7.5 mm
• voltage trigger number of connectable NC contacts / for auxiliary contacts / attachable / maximum number of connectable NO contacts / for auxiliary contacts / attachable / maximum number of connectable CO contacts / for auxiliary contacts / attachable / maximum number of bracket locks / maximum hasp thickness / of the bracket locks Short circuit conditional short-circuit current / with line-side fuse protection • at 440 V / by gG fuse / rated value	No 3 3 0 3 5 7.5 mm 50 kA
voltage trigger number of connectable NC contacts / for auxiliary contacts / attachable / maximum number of connectable NO contacts / for auxiliary contacts / attachable / maximum number of connectable CO contacts / for auxiliary contacts / attachable / maximum number of bracket locks / maximum number of bracket locks / maximum hasp thickness / of the bracket locks Short circuit conditional short-circuit current / with line-side fuse protection	No 3 3 0 3 5 7.5 mm
 voltage trigger number of connectable NC contacts / for auxiliary contacts / attachable / maximum number of connectable NO contacts / for auxiliary contacts / attachable / maximum number of connectable CO contacts / for auxiliary contacts / attachable / maximum number of bracket locks / maximum number of bracket locks / maximum hasp thickness / of the bracket locks Short circuit conditional short-circuit current / with line-side fuse protection at 440 V / by gG fuse / rated value at 690 V / by gG fuse / rated value let-through current / with closed switch at 240 V / for combination switch + gG fuse / 	No 3 3 0 3 5 7.5 mm 50 kA
 voltage trigger number of connectable NC contacts / for auxiliary contacts / attachable / maximum number of connectable NO contacts / for auxiliary contacts / attachable / maximum number of connectable CO contacts / for auxiliary contacts / attachable / maximum number of bracket locks / maximum number of bracket locks / maximum hasp thickness / of the bracket locks Short circuit conditional short-circuit current / with line-side fuse protection at 440 V / by gG fuse / rated value at 690 V / by gG fuse / rated value let-through current / with closed switch at 240 V / for combination switch + gG fuse / maximum at 440 V / for combination switch + gG fuse / 	No 3 3 0 3 5 7.5 mm 50 kA 50 kA
 voltage trigger number of connectable NC contacts / for auxiliary contacts / attachable / maximum number of connectable NO contacts / for auxiliary contacts / attachable / maximum number of connectable CO contacts / for auxiliary contacts / attachable / maximum number of bracket locks / maximum number of bracket locks / maximum hasp thickness / of the bracket locks Short circuit conditional short-circuit current / with line-side fuse protection at 440 V / by gG fuse / rated value at 690 V / by gG fuse / rated value let-through current / with closed switch at 240 V / for combination switch + gG fuse / maximum at 440 V / for combination switch + gG fuse / maximum at 690 V / for combination switch + gG fuse / maximum 	No 3 3 0 3 5 7.5 mm 50 kA 50 kA 16 kA
 voltage trigger number of connectable NC contacts / for auxiliary contacts / attachable / maximum number of connectable NO contacts / for auxiliary contacts / attachable / maximum number of connectable CO contacts / for auxiliary contacts / attachable / maximum number of bracket locks / maximum number of bracket locks / maximum hasp thickness / of the bracket locks Short circuit conditional short-circuit current / with line-side fuse protection at 440 V / by gG fuse / rated value at 690 V / by gG fuse / rated value let-through current / with closed switch at 240 V / for combination switch + gG fuse / maximum at 440 V / for combination switch + gG fuse / maximum at 690 V / for combination switch + gG fuse / maximum 	No 3 3 0 3 5 7.5 mm 50 kA 50 kA 16 kA 16 kA
 voltage trigger number of connectable NC contacts / for auxiliary contacts / attachable / maximum number of connectable NO contacts / for auxiliary contacts / attachable / maximum number of connectable CO contacts / for auxiliary contacts / attachable / maximum number of bracket locks / maximum number of bracket locks / maximum hasp thickness / of the bracket locks Short circuit conditional short-circuit current / with line-side fuse protection at 440 V / by gG fuse / rated value at 690 V / by gG fuse / rated value let-through current / with closed switch at 240 V / for combination switch + gG fuse / maximum at 440 V / for combination switch + gG fuse / maximum at 690 V / for combination switch + gG fuse / maximum at 690 V / for combination switch + gG fuse / maximum 	No 3 3 0 3 5 5 50 kA 50 kA 16 kA 16 kA 15 kA
 voltage trigger number of connectable NC contacts / for auxiliary contacts / attachable / maximum number of connectable NO contacts / for auxiliary contacts / attachable / maximum number of connectable CO contacts / for auxiliary contacts / attachable / maximum number of bracket locks / maximum number of bracket locks / maximum hasp thickness / of the bracket locks Short circuit conditional short-circuit current / with line-side fuse protection at 440 V / by gG fuse / rated value at 690 V / by gG fuse / rated value let-through current / with closed switch at 240 V / for combination switch + gG fuse / maximum at 690 V / for combination switch + gG fuse / maximum at 690 V / for combination switch + gG fuse / maximum at 690 V / for combination switch + gG fuse / maximum 	No 3 3 0 3 5 7.5 mm 50 kA 50 kA 16 kA 16 kA 16 kA 15 kA 223 kA2.s
 voltage trigger number of connectable NC contacts / for auxiliary contacts / attachable / maximum number of connectable NO contacts / for auxiliary contacts / attachable / maximum number of connectable CO contacts / for auxiliary contacts / attachable / maximum number of bracket locks / maximum number of bracket locks / maximum hasp thickness / of the bracket locks Short circuit conditional short-circuit current / with line-side fuse protection at 440 V / by gG fuse / rated value at 690 V / by gG fuse / rated value let-through current / with closed switch at 240 V / for combination switch + gG fuse / maximum at 690 V / for combination switch + gG fuse / maximum at 690 V / for combination switch + gG fuse / maximum at 690 V / for combination switch + gG fuse / maximum 	No 3 3 0 3 5 5 50 kA 50 kA 16 kA 16 kA 15 kA
 voltage trigger number of connectable NC contacts / for auxiliary contacts / attachable / maximum number of connectable NO contacts / for auxiliary contacts / attachable / maximum number of connectable CO contacts / for auxiliary contacts / attachable / maximum number of bracket locks / maximum number of bracket locks / maximum nasp thickness / of the bracket locks Short circuit conditional short-circuit current / with line-side fuse protection at 440 V / by gG fuse / rated value at 690 V / by gG fuse / rated value let-through current / with closed switch at 240 V / for combination switch + gG fuse / maximum at 690 V / for combination switch + gG fuse / maximum at 690 V / for combination switch + gG fuse / maximum at 690 V / for combination switch + gG fuse / maximum at 690 V / for combination switch + gG fuse / maximum at 690 V / for combination switch + gG fuse / maximum at 690 V / for combination switch + gG fuse / maximum at 690 V / for combination switch + gG fuse / maximum at 690 V / for combination switch + gG fuse / maximum 	No 3 3 0 3 5 7.5 mm 50 kA 50 kA 16 kA 16 kA 16 kA 15 kA 223 kA2.s
 voltage trigger number of connectable NC contacts / for auxiliary contacts / attachable / maximum number of connectable NO contacts / for auxiliary contacts / attachable / maximum number of connectable CO contacts / for auxiliary contacts / attachable / maximum number of bracket locks / maximum number of bracket locks / maximum hasp thickness / of the bracket locks Short circuit conditional short-circuit current / with line-side fuse protection at 440 V / by gG fuse / rated value at 690 V / by gG fuse / rated value let-through current / with closed switch at 240 V / for combination switch + gG fuse / maximum at 690 V / for combination switch + gG fuse / maximum at 690 V / for combination switch + gG fuse / maximum at 440 V / for combination switch + gG fuse / maximum at 440 V / for combination switch + gG fuse / maximum at 440 V / for combination switch + gG fuse / maximum at 440 V / for combination switch + gG fuse / maximum at 440 V / for combination switch + gG fuse / maximum at 240 V / for combination switch + gG fuse / maximum at 240 V / for combination switch + gG fuse / maximum at 440 V / for combination switch + gG fuse / maximum 	No 3 3 0 3 57.5 mm 50 kA 50 kA 50 kA 16 kA 16 kA 15 kA 223 kA2.s 223 kA2.s
 voltage trigger number of connectable NC contacts / for auxiliary contacts / attachable / maximum number of connectable NO contacts / for auxiliary contacts / attachable / maximum number of connectable CO contacts / for auxiliary contacts / attachable / maximum number of bracket locks / maximum number of bracket locks / maximum hasp thickness / of the bracket locks Short circuit conditional short-circuit current / with line-side fuse protection at 440 V / by gG fuse / rated value at 690 V / by gG fuse / rated value let-through current / with closed switch at 240 V / for combination switch + gG fuse / maximum at 690 V / for combination switch + gG fuse / maximum at 690 V / for combination switch + gG fuse / maximum at 440 V / for combination switch + gG fuse / maximum at 240 V / for combination switch + gG fuse / maximum at 690 V / for combination switch + gG fuse / maximum at 690 V / for combination switch + gG fuse / maximum at 690 V / for combination switch + gG fuse / maximum at 240 V / for combination switch + gG fuse / maximum 	No 3 3 0 3 57.5 mm 50 kA 50 kA 50 kA 16 kA 16 kA 15 kA 223 kA2.s 223 kA2.s

a for abort arouit protoction of the qualitary quitab /	
 for short-circuit protection of the auxiliary switch / required 	fuse gL/gG: 10 A
operational current / of upstream fuse / rated value	125 A
according UL	
operational current / at AC / according to UL 489/UL 60947-4-1 / rated value	125 A
operational current / at AC / according to UL 508/UL 60947-4-1 / rated value	125 A
operating voltage / at AC / at 50/60 Hz / according to UL 489 / rated value	480 V
operating voltage / at AC / at 50/60 Hz / according to UL 508/UL 60947-4-1 / rated value	480 V
active power [hp] / at AC / at 480 V / according to UL 508/UL 60947-4-1 / rated value	75
short-time withstand current (SCCR) / at 480 V / according to UL 508/UL 60947-4-1 and UL 489	65 kA
continuous current / of upstream fuse / according to UL / rated value	125 A
type of fuse / according to UL	Class J
Connections	
AWG number / as coded connectable conductor cross section / solid	
• minimum	1
maximum	4/0
AWG number / as coded connectable conductor cross section / solid / according to UL 489	
• minimum	1
• maximum	4/0
AWG number / as coded connectable conductor cross section / solid / according to CSA C22.2 No. 5-16	
• minimum	3
• maximum	2/0
type of connectable conductor cross-sections / for copper conductor	
• solid	1x (16185mm²)
 finely stranded / with core end processing 	1x (16150mm ²)
stranded	1x (16185mm²)
type of connectable conductor cross-sections / for auxiliary contacts	
• solid	lateral auxiliary switch 2x (0,75 2,5mm ²), 1x 4mm ² ; front auxiliary
 finely stranded / with core end processing 	switch 1x (0,75 2,5mm ²) lateral auxiliary switch 2x (0,75 1,5mm ²), 1x 2,5mm ² ; front auxiliary switch 1x 2,5mm ²
• stranded	lateral auxiliary switch 2x (0,75 2,5mm ²), 1x 4mm ² ; front auxiliary switch 1x (0,75 2,5mm ²)
type of electrical connection	
for main current circuit	box terminal
 for auxiliary contacts 	connection terminals
Mechanical Design	
height	178 mm
width	113 mm
depth	93 mm
type of device	fixed mounting
fastening method	Built-in unit fixed-mounted version
fastening method	N
4-hole front mounting	Yes
front mounting with central attachment roil mounting	No
rail mounting	No 1 650 g
net weight Environmental conditions	
ambient temperature / during operation minimum 	-25 °C
• maximum	-23°C



Further information

Information- and Downloadcenter (Catalogs, Brochures,...) http://www.siemens.com/lowvoltage/catalogs

Industry Mall (Online ordering system)

https://mall.industry.siemens.com/mall/en/en/Catalog/product?mlfb=3LD5620-0TK13

Service&Support (Manuals, Certificates, Characteristics, FAQs,...)

https://support.industry.siemens.com/cs/ww/en/ps/3LD5620-0TK13

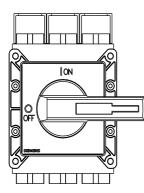
Image database (product images, 2D dimension drawings, 3D models, device circuit diagrams, ...)

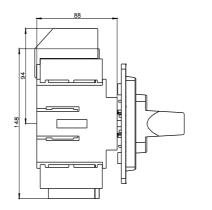
http://www.automation.siemens.com/bilddb/cax_en.aspx?mlfb=3LD5620-0TK13

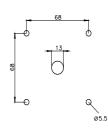
CAx-Online-Generator

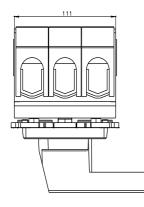
http://www.siemens.com/cax

Tender specifications http://www.siemens.com/specifications











Ø