SIEMENS

Data sheet 3RW5548-2HA04



SIRIUS soft starter 200-480 V 570 A, 24 V AC/DC spring-type terminals

product brand name	SIRIUS
product category	Hybrid switching devices
product designation	Soft starter
product type designation	3RW55
manufacturer's article number	
 of high feature HMI module usable 	3RW5980-0HF00
 of communication module PROFINET standard usable 	3RW5980-0CS00
 of communication module PROFINET high-feature usable 	3RW5950-0CH00
 of communication module PROFIBUS usable 	3RW5980-0CP00
 of communication module Modbus TCP usable 	3RW5980-0CT00
 of communication module Modbus RTU usable 	3RW5980-0CR00
 of communication module Ethernet/IP 	3RW5980-0CE00
 of circuit breaker usable at 400 V 	3VA2580-6HN32-0AA0; Type of coordination 1, Iq = 65 kA, CLASS 10
 of circuit breaker usable at 500 V 	3VA2580-6HN32-0AA0; Type of coordination 1, Iq = 65 kA, CLASS 10
 of circuit breaker usable at 400 V at inside-delta circuit 	3VA2510-6HN32-0AA0; Type of coordination 1, Iq = 65 kA, CLASS 10
 of circuit breaker usable at 500 V at inside-delta circuit 	3VA2510-6HN32-0AA0; Type of coordination 1, Iq = 65 kA, CLASS 10
 of the gG fuse usable up to 690 V 	2x3NA3365-6; Type of coordination 1, lq = 65 kA
 of the gG fuse usable at inside-delta circuit up to 500 V 	2x3NA3365-6; Type of coordination 1, Iq = 65 kA
 of full range R fuse link for semiconductor protection usable up to 690 V 	3NE1437-2; Type of coordination 2, Iq = 65 kA
 of back-up R fuse link for semiconductor protection usable up to 690 V 	3NC3342-1U: Type of coordination 2, Iq = 65 kA

General technical data	
starting voltage [%]	20 100 %
stopping voltage [%]	50 50 %
start-up ramp time of soft starter	0 360 s
ramp-down time of soft starter	0 360 s
start torque [%]	10 100 %
stopping torque [%]	10 100 %
torque limitation [%]	20 200 %
current limiting value [%] adjustable	125 800 %
breakaway voltage [%] adjustable	40 100 %
breakaway time adjustable	0 2 s
number of parameter sets	3

accuracy class acc. to IEC 61557-12	5 %
certificate of suitability	
CE marking	Yes
UL approval	Yes
CSA approval	Yes
product component	
HMI-High Feature	Yes
is supported HMI-High Feature	Yes
product feature integrated bypass contact system	Yes
number of controlled phases	3
trip class	CLASS 10A / 10E (default) / 20E / 30E; acc. to IEC 60947-4-2
current unbalance limiting value [%]	10 60 %
ground-fault monitoring limiting value [%]	10 95 %
buffering time in the event of power failure	
for main current circuit	100 ms
for control circuit	100 ms
idle time adjustable	0 255 s
insulation voltage rated value	480 V
degree of pollution	3, acc. to IEC 60947-4-2
impulse voltage rated value	6 kV
blocking voltage of the thyristor maximum	1 400 V
service factor	1.15
surge voltage resistance rated value	6 kV
maximum permissible voltage for safe isolation	
between main and auxiliary circuit	480 V; does not apply for thermistor connection
shock resistance	15 g / 11 ms, from 6 g / 11 ms with potential contact lifting
vibration resistance	15 mm up to 6 Hz; 2 g up to 500 Hz
recovery time after overload trip adjustable	60 1 800 s
utilization category acc. to IEC 60947-4-2	AC 53a
<u> </u>	
reference code acc. to IEC 81346-2	Q
reference code acc. to IEC 81346-2 Substance Prohibitance (Date)	Q 15.02.2018 00:00:00
reference code acc. to IEC 81346-2 Substance Prohibitance (Date) product function	15.02.2018 00:00:00
reference code acc. to IEC 81346-2 Substance Prohibitance (Date) product function • ramp-up (soft starting)	15.02.2018 00:00:00 Yes
reference code acc. to IEC 81346-2 Substance Prohibitance (Date) product function • ramp-up (soft starting) • ramp-down (soft stop)	15.02.2018 00:00:00 Yes Yes
reference code acc. to IEC 81346-2 Substance Prohibitance (Date) product function • ramp-up (soft starting) • ramp-down (soft stop) • breakaway pulse	15.02.2018 00:00:00 Yes Yes Yes
reference code acc. to IEC 81346-2 Substance Prohibitance (Date) product function • ramp-up (soft starting) • ramp-down (soft stop) • breakaway pulse • adjustable current limitation	15.02.2018 00:00:00 Yes Yes Yes Yes Yes
reference code acc. to IEC 81346-2 Substance Prohibitance (Date) product function • ramp-up (soft starting) • ramp-down (soft stop) • breakaway pulse • adjustable current limitation • creep speed in both directions of rotation	15.02.2018 00:00:00 Yes Yes Yes Yes Yes Yes
reference code acc. to IEC 81346-2 Substance Prohibitance (Date) product function • ramp-up (soft starting) • ramp-down (soft stop) • breakaway pulse • adjustable current limitation • creep speed in both directions of rotation • pump ramp down	15.02.2018 00:00:00 Yes Yes Yes Yes Yes Yes Yes Yes
reference code acc. to IEC 81346-2 Substance Prohibitance (Date) product function • ramp-up (soft starting) • ramp-down (soft stop) • breakaway pulse • adjustable current limitation • creep speed in both directions of rotation	15.02.2018 00:00:00 Yes Yes Yes Yes Yes Yes Yes Yes Yes
reference code acc. to IEC 81346-2 Substance Prohibitance (Date) product function • ramp-up (soft starting) • ramp-down (soft stop) • breakaway pulse • adjustable current limitation • creep speed in both directions of rotation • pump ramp down • DC braking • motor heating	15.02.2018 00:00:00 Yes Yes Yes Yes Yes Yes Yes Yes Yes Ye
reference code acc. to IEC 81346-2 Substance Prohibitance (Date) product function • ramp-up (soft starting) • ramp-down (soft stop) • breakaway pulse • adjustable current limitation • creep speed in both directions of rotation • pump ramp down • DC braking • motor heating • slave pointer function	15.02.2018 00:00:00 Yes Yes Yes Yes Yes Yes Yes Yes Yes Ye
reference code acc. to IEC 81346-2 Substance Prohibitance (Date) product function • ramp-up (soft starting) • ramp-down (soft stop) • breakaway pulse • adjustable current limitation • creep speed in both directions of rotation • pump ramp down • DC braking • motor heating • slave pointer function • trace function	15.02.2018 00:00:00 Yes Yes Yes Yes Yes Yes Yes Yes Yes Ye
reference code acc. to IEC 81346-2 Substance Prohibitance (Date) product function • ramp-up (soft starting) • ramp-down (soft stop) • breakaway pulse • adjustable current limitation • creep speed in both directions of rotation • pump ramp down • DC braking • motor heating • slave pointer function	15.02.2018 00:00:00 Yes Yes Yes Yes Yes Yes Yes Yes Yes Ye
reference code acc. to IEC 81346-2 Substance Prohibitance (Date) product function • ramp-up (soft starting) • ramp-down (soft stop) • breakaway pulse • adjustable current limitation • creep speed in both directions of rotation • pump ramp down • DC braking • motor heating • slave pointer function • trace function	15.02.2018 00:00:00 Yes Yes Yes Yes Yes Yes Yes Yes Yes Ye
reference code acc. to IEC 81346-2 Substance Prohibitance (Date) product function • ramp-up (soft starting) • ramp-down (soft stop) • breakaway pulse • adjustable current limitation • creep speed in both directions of rotation • pump ramp down • DC braking • motor heating • slave pointer function • trace function • intrinsic device protection	Yes
reference code acc. to IEC 81346-2 Substance Prohibitance (Date) product function	Yes
reference code acc. to IEC 81346-2 Substance Prohibitance (Date) product function • ramp-up (soft starting) • ramp-down (soft stop) • breakaway pulse • adjustable current limitation • creep speed in both directions of rotation • pump ramp down • DC braking • motor heating • slave pointer function • trace function • intrinsic device protection • motor overload protection	Yes
reference code acc. to IEC 81346-2 Substance Prohibitance (Date) product function	Yes
reference code acc. to IEC 81346-2 Substance Prohibitance (Date) product function	Yes
reference code acc. to IEC 81346-2 Substance Prohibitance (Date) product function	Yes
reference code acc. to IEC 81346-2 Substance Prohibitance (Date) product function	Yes
reference code acc. to IEC 81346-2 Substance Prohibitance (Date) product function • ramp-up (soft starting) • ramp-down (soft stop) • breakaway pulse • adjustable current limitation • creep speed in both directions of rotation • pump ramp down • DC braking • motor heating • slave pointer function • trace function • intrinsic device protection • motor overload protection • evaluation of thermistor motor protection • inside-delta circuit • auto-RESET • manual RESET • remote reset • communication function	Yes
reference code acc. to IEC 81346-2 Substance Prohibitance (Date) product function • ramp-up (soft starting) • ramp-down (soft stop) • breakaway pulse • adjustable current limitation • creep speed in both directions of rotation • pump ramp down • DC braking • motor heating • slave pointer function • trace function • intrinsic device protection • intrinsic device protection • motor overload protection • evaluation of thermistor motor protection • inside-delta circuit • auto-RESET • manual RESET • remote reset • communication function • operating measured value display	Yes
reference code acc. to IEC 81346-2 Substance Prohibitance (Date) product function • ramp-up (soft starting) • ramp-down (soft stop) • breakaway pulse • adjustable current limitation • creep speed in both directions of rotation • pump ramp down • DC braking • motor heating • slave pointer function • trace function • intrinsic device protection • intrinsic device protection • motor overload protection • evaluation of thermistor motor protection • inside-delta circuit • auto-RESET • manual RESET • remote reset • communication function • operating measured value display • event list • error logbook	Yes
reference code acc. to IEC 81346-2 Substance Prohibitance (Date) product function • ramp-up (soft starting) • ramp-down (soft stop) • breakaway pulse • adjustable current limitation • creep speed in both directions of rotation • pump ramp down • DC braking • motor heating • slave pointer function • trace function • intrinsic device protection • intrinsic device protection • motor overload protection • evaluation of thermistor motor protection • inside-delta circuit • auto-RESET • manual RESET • remote reset • communication function • operating measured value display • event list • error logbook • via software parameterizable	Yes
reference code acc. to IEC 81346-2 Substance Prohibitance (Date) product function • ramp-up (soft starting) • ramp-down (soft stop) • breakaway pulse • adjustable current limitation • creep speed in both directions of rotation • pump ramp down • DC braking • motor heating • slave pointer function • trace function • intrinsic device protection • intrinsic device protection • motor overload protection • evaluation of thermistor motor protection • inside-delta circuit • auto-RESET • manual RESET • remote reset • communication function • operating measured value display • event list • error logbook	Yes

spring-type terminal	Yes
 PROFlenergy 	Yes; in connection with the PROFINET Standard and PROFINET High- Feature communication modules
firmware update	Yes
removable terminal for control circuit	Yes
voltage ramp	Yes
torque control	Yes
·	Yes
• combined braking	
analog output	Yes; 4 20 mA (default) / 0 10 V
programmable control inputs/outputs	Yes
condition monitoring	Yes
automatic parameterisation	Yes
application wizards	Yes
 alternative run-down 	Yes
 emergency operation mode 	Yes
reversing operation	Yes
soft starting at heavy starting conditions	Yes
Power Electronics	
operational current	
 at 40 °C rated value 	570 A
 at 40 °C rated value minimum 	114 A
 at 50 °C rated value 	504 A
• at 60 °C rated value	460 A
operational current at inside-delta circuit	
at 40 °C rated value	987 A
at 50 °C rated value	873 A
at 60 °C rated value	796 A
operating voltage	
rated value	200 480 V
at inside-delta circuit rated value	200 480 V
relative negative tolerance of the operating voltage	-15 %
relative positive tolerance of the operating voltage	10 %
relative negative tolerance of the operating voltage at	-15 %
inside-delta circuit	
relative positive tolerance of the operating voltage at inside-delta circuit	10 %
operating power for 3-phase motors	
at 230 V at 40 °C rated value	160 kW
at 230 V at inside-delta circuit at 40 °C rated value	315 kW
• at 400 V at 40 °C rated value	315 kW
at 400 V at inside-delta circuit at 40 °C rated value	
Operating frequency 1 rated value	560 kW 50 Hz
,	60 Hz
Operating frequency 2 rated value relative negative tolerance of the operating frequency	-10 %
relative negative tolerance of the operating frequency	10 %
minimum load [%]	10 %: Relative to set le
power loss [W] for rated value of the current at AC	10 /0, 1/GIALIVE (U SEL IE
at 40 °C after startup	171 W
·	171 W 151 W
• at 50 °C after startup	
• at 60 °C after startup	141 W
power loss [W] at AC at current limitation 350 %	10 220 W
• at 40 °C during startup	10 229 W
• at 50 °C during startup	8 488 W
at 60 °C during startup	7 651 W
type of the motor protection	Electronic, tripping in the event of thermal overload of the motor
Control circuit/ Control	
type of voltage of the control supply voltage	AC/DC
control supply voltage at AC	
at 50 Hz rated value	24 V

at 60 Hz rated value	24 V
relative negative tolerance of the control supply voltage at AC at 50 Hz	-20 %
relative positive tolerance of the control supply voltage at AC at 50 Hz	20 %
relative negative tolerance of the control supply voltage at AC at 60 Hz	-20 %
relative positive tolerance of the control supply voltage at AC at 60 Hz	20 %
control supply voltage frequency	50 60 Hz
relative negative tolerance of the control supply voltage frequency	-10 %
relative positive tolerance of the control supply voltage frequency	10 %
control supply voltage	
at DC rated value	24 V
relative negative tolerance of the control supply voltage at DC	-20 %
relative positive tolerance of the control supply voltage at DC	20 %
control supply current in standby mode rated value	440 mA
holding current in bypass operation rated value	720 mA
locked-rotor current at close of bypass contact maximum	6.7 A
inrush current peak at application of control supply voltage maximum	7.5 A
duration of inrush current peak at application of control supply voltage	20 ms
design of the overvoltage protection	Varistor
design of short-circuit protection for control circuit	4 A gG fuse (Icu=1 kA), 6 A quick-acting fuse (Icu=1 kA), C1 miniature circuit breaker (Icu= 600 A), C6 miniature circuit breaker (Icu= 300 A); Is not part of scope of supply
Inputs/ Outputs	
	4
Inputs/ Outputs number of digital inputs • parameterizable	4 4
number of digital inputs	
number of digital inputs • parameterizable number of inputs for thermistor connection	4 1; Type A PTC or Klixon / Thermoclick
number of digital inputs • parameterizable number of inputs for thermistor connection • number of digital outputs	4 1; Type A PTC or Klixon / Thermoclick 4
number of digital inputs • parameterizable number of inputs for thermistor connection • number of digital outputs • number of digital outputs parameterizable	4 1; Type A PTC or Klixon / Thermoclick
number of digital inputs • parameterizable number of inputs for thermistor connection • number of digital outputs • number of digital outputs parameterizable • number of digital outputs not parameterizable	4 1; Type A PTC or Klixon / Thermoclick 4 3 1
number of digital inputs • parameterizable number of inputs for thermistor connection • number of digital outputs • number of digital outputs parameterizable • number of digital outputs not parameterizable digital output version	1; Type A PTC or Klixon / Thermoclick 4 3 1 3 normally-open contacts (NO) / 1 changeover contact (CO)
number of digital inputs • parameterizable number of inputs for thermistor connection • number of digital outputs • number of digital outputs parameterizable • number of digital outputs not parameterizable digital output version number of analog outputs	4 1; Type A PTC or Klixon / Thermoclick 4 3 1
number of digital inputs • parameterizable number of inputs for thermistor connection • number of digital outputs • number of digital outputs parameterizable • number of digital outputs not parameterizable digital output version number of analog outputs switching capacity current of the relay outputs	1; Type A PTC or Klixon / Thermoclick 4 3 1 3 normally-open contacts (NO) / 1 changeover contact (CO)
number of digital inputs • parameterizable number of inputs for thermistor connection • number of digital outputs • number of digital outputs parameterizable • number of digital outputs not parameterizable digital output version number of analog outputs switching capacity current of the relay outputs • at AC-15 at 250 V rated value	1; Type A PTC or Klixon / Thermoclick 4 3 1 3 normally-open contacts (NO) / 1 changeover contact (CO) 1 3 A
number of digital inputs • parameterizable number of inputs for thermistor connection • number of digital outputs • number of digital outputs parameterizable • number of digital outputs not parameterizable digital output version number of analog outputs switching capacity current of the relay outputs • at AC-15 at 250 V rated value • at DC-13 at 24 V rated value	1; Type A PTC or Klixon / Thermoclick 4 3 1 3 normally-open contacts (NO) / 1 changeover contact (CO)
number of digital inputs • parameterizable number of inputs for thermistor connection • number of digital outputs • number of digital outputs parameterizable • number of digital outputs not parameterizable digital output version number of analog outputs switching capacity current of the relay outputs • at AC-15 at 250 V rated value • at DC-13 at 24 V rated value Installation/ mounting/ dimensions	1; Type A PTC or Klixon / Thermoclick 4 3 1 3 normally-open contacts (NO) / 1 changeover contact (CO) 1 3 A 1 A
number of digital inputs • parameterizable number of inputs for thermistor connection • number of digital outputs • number of digital outputs parameterizable • number of digital outputs not parameterizable digital output version number of analog outputs switching capacity current of the relay outputs • at AC-15 at 250 V rated value • at DC-13 at 24 V rated value Installation/ mounting/ dimensions mounting position	1; Type A PTC or Klixon / Thermoclick 4 3 1 3 normally-open contacts (NO) / 1 changeover contact (CO) 1 3 A 1 A Vertical (can be rotated +/- 90° and tilted forward or backward +/- 22.5°)
number of digital inputs • parameterizable number of inputs for thermistor connection • number of digital outputs • number of digital outputs parameterizable • number of digital outputs not parameterizable digital output version number of analog outputs switching capacity current of the relay outputs • at AC-15 at 250 V rated value • at DC-13 at 24 V rated value Installation/ mounting/ dimensions mounting position fastening method	1; Type A PTC or Klixon / Thermoclick 4 3 1 3 normally-open contacts (NO) / 1 changeover contact (CO) 1 3 A 1 A Vertical (can be rotated +/- 90° and tilted forward or backward +/- 22.5°) screw fixing
number of digital inputs • parameterizable number of inputs for thermistor connection • number of digital outputs • number of digital outputs parameterizable • number of digital outputs not parameterizable digital output version number of analog outputs switching capacity current of the relay outputs • at AC-15 at 250 V rated value • at DC-13 at 24 V rated value Installation/ mounting/ dimensions mounting position fastening method height	1; Type A PTC or Klixon / Thermoclick 4 3 1 3 normally-open contacts (NO) / 1 changeover contact (CO) 1 3 A 1 A Vertical (can be rotated +/- 90° and tilted forward or backward +/- 22.5°) screw fixing 393 mm
number of digital inputs • parameterizable number of inputs for thermistor connection • number of digital outputs • number of digital outputs parameterizable • number of digital outputs not parameterizable digital output version number of analog outputs switching capacity current of the relay outputs • at AC-15 at 250 V rated value • at DC-13 at 24 V rated value Installation/ mounting/ dimensions mounting position fastening method height width	1; Type A PTC or Klixon / Thermoclick 4 3 1 3 normally-open contacts (NO) / 1 changeover contact (CO) 1 3 A 1 A Vertical (can be rotated +/- 90° and tilted forward or backward +/- 22.5°) screw fixing 393 mm 210 mm
number of digital inputs • parameterizable number of inputs for thermistor connection • number of digital outputs • number of digital outputs parameterizable • number of digital outputs not parameterizable digital output version number of analog outputs switching capacity current of the relay outputs • at AC-15 at 250 V rated value • at DC-13 at 24 V rated value Installation/ mounting/ dimensions mounting position fastening method height width depth	1; Type A PTC or Klixon / Thermoclick 4 3 1 3 normally-open contacts (NO) / 1 changeover contact (CO) 1 3 A 1 A Vertical (can be rotated +/- 90° and tilted forward or backward +/- 22.5°) screw fixing 393 mm
number of digital inputs • parameterizable number of inputs for thermistor connection • number of digital outputs • number of digital outputs parameterizable • number of digital outputs not parameterizable digital output version number of analog outputs switching capacity current of the relay outputs • at AC-15 at 250 V rated value • at DC-13 at 24 V rated value Installation/ mounting/ dimensions mounting position fastening method height width depth required spacing with side-by-side mounting	1; Type A PTC or Klixon / Thermoclick 4 3 1 3 normally-open contacts (NO) / 1 changeover contact (CO) 1 3 A 1 A Vertical (can be rotated +/- 90° and tilted forward or backward +/- 22.5°) screw fixing 393 mm 210 mm 203 mm
number of digital inputs • parameterizable number of inputs for thermistor connection • number of digital outputs • number of digital outputs parameterizable • number of digital outputs not parameterizable digital output version number of analog outputs switching capacity current of the relay outputs • at AC-15 at 250 V rated value • at DC-13 at 24 V rated value Installation/ mounting/ dimensions mounting position fastening method height width depth required spacing with side-by-side mounting • forwards	1; Type A PTC or Klixon / Thermoclick 4 3 1 3 normally-open contacts (NO) / 1 changeover contact (CO) 1 3 A 1 A Vertical (can be rotated +/- 90° and tilted forward or backward +/- 22.5°) screw fixing 393 mm 210 mm 203 mm
number of digital inputs • parameterizable number of inputs for thermistor connection • number of digital outputs • number of digital outputs parameterizable • number of digital outputs not parameterizable digital output version number of analog outputs switching capacity current of the relay outputs • at AC-15 at 250 V rated value • at DC-13 at 24 V rated value Installation/ mounting/ dimensions mounting position fastening method height width depth required spacing with side-by-side mounting • forwards • backwards	1; Type A PTC or Klixon / Thermoclick 4 3 1 3 normally-open contacts (NO) / 1 changeover contact (CO) 1 3 A 1 A Vertical (can be rotated +/- 90° and tilted forward or backward +/- 22.5°) screw fixing 393 mm 210 mm 203 mm 10 mm 0 mm
number of digital inputs • parameterizable number of inputs for thermistor connection • number of digital outputs • number of digital outputs parameterizable • number of digital outputs not parameterizable digital output version number of analog outputs switching capacity current of the relay outputs • at AC-15 at 250 V rated value • at DC-13 at 24 V rated value Installation/ mounting/ dimensions mounting position fastening method height width depth required spacing with side-by-side mounting • forwards • backwards • upwards	1; Type A PTC or Klixon / Thermoclick 4 3 1 3 normally-open contacts (NO) / 1 changeover contact (CO) 1 3 A 1 A Vertical (can be rotated +/- 90° and tilted forward or backward +/- 22.5°) screw fixing 393 mm 210 mm 203 mm 10 mm 0 mm 100 mm
number of digital inputs • parameterizable number of inputs for thermistor connection • number of digital outputs • number of digital outputs parameterizable • number of digital outputs not parameterizable digital output version number of analog outputs switching capacity current of the relay outputs • at AC-15 at 250 V rated value • at DC-13 at 24 V rated value Installation/ mounting/ dimensions mounting position fastening method height width depth required spacing with side-by-side mounting • forwards • backwards • upwards • downwards	1; Type A PTC or Klixon / Thermoclick 4 3 1 3 normally-open contacts (NO) / 1 changeover contact (CO) 1 3 A 1 A Vertical (can be rotated +/- 90° and tilted forward or backward +/- 22.5°) screw fixing 393 mm 210 mm 203 mm 10 mm 0 mm 100 mm 75 mm
number of digital inputs • parameterizable number of inputs for thermistor connection • number of digital outputs • number of digital outputs parameterizable • number of digital outputs not parameterizable digital output version number of analog outputs switching capacity current of the relay outputs • at AC-15 at 250 V rated value • at DC-13 at 24 V rated value Installation/ mounting/ dimensions mounting position fastening method height width depth required spacing with side-by-side mounting • forwards • backwards • upwards • downwards • at the side	1; Type A PTC or Klixon / Thermoclick 4 3 1 3 normally-open contacts (NO) / 1 changeover contact (CO) 1 3 A 1 A Vertical (can be rotated +/- 90° and tilted forward or backward +/- 22.5°) screw fixing 393 mm 210 mm 203 mm 10 mm 0 mm 100 mm 75 mm 5 mm
number of digital inputs • parameterizable number of inputs for thermistor connection • number of digital outputs • number of digital outputs parameterizable • number of digital outputs not parameterizable digital output version number of analog outputs switching capacity current of the relay outputs • at AC-15 at 250 V rated value • at DC-13 at 24 V rated value Installation/ mounting/ dimensions mounting position fastening method height width depth required spacing with side-by-side mounting • forwards • backwards • upwards • downwards • at the side weight without packaging	1; Type A PTC or Klixon / Thermoclick 4 3 1 3 normally-open contacts (NO) / 1 changeover contact (CO) 1 3 A 1 A Vertical (can be rotated +/- 90° and tilted forward or backward +/- 22.5°) screw fixing 393 mm 210 mm 203 mm 10 mm 0 mm 100 mm 75 mm
number of digital inputs • parameterizable number of inputs for thermistor connection • number of digital outputs • number of digital outputs parameterizable • number of digital outputs not parameterizable digital output version number of analog outputs switching capacity current of the relay outputs • at AC-15 at 250 V rated value • at DC-13 at 24 V rated value Installation/ mounting/ dimensions mounting position fastening method height width depth required spacing with side-by-side mounting • forwards • backwards • upwards • downwards • at the side weight without packaging Connections/ Terminals	1; Type A PTC or Klixon / Thermoclick 4 3 1 3 normally-open contacts (NO) / 1 changeover contact (CO) 1 3 A 1 A Vertical (can be rotated +/- 90° and tilted forward or backward +/- 22.5°) screw fixing 393 mm 210 mm 203 mm 10 mm 0 mm 100 mm 75 mm 5 mm
number of digital inputs • parameterizable number of inputs for thermistor connection • number of digital outputs • number of digital outputs parameterizable • number of digital outputs not parameterizable digital output version number of analog outputs switching capacity current of the relay outputs • at AC-15 at 250 V rated value • at DC-13 at 24 V rated value Installation/ mounting/ dimensions mounting position fastening method height width depth required spacing with side-by-side mounting • forwards • backwards • upwards • downwards • at the side weight without packaging Connections/ Terminals type of electrical connection	1; Type A PTC or Klixon / Thermoclick 1
number of digital inputs • parameterizable number of inputs for thermistor connection • number of digital outputs • number of digital outputs parameterizable • number of digital outputs not parameterizable digital output version number of analog outputs switching capacity current of the relay outputs • at AC-15 at 250 V rated value • at DC-13 at 24 V rated value Installation/ mounting/ dimensions mounting position fastening method height width depth required spacing with side-by-side mounting • forwards • backwards • upwards • downwards • at the side weight without packaging Connections/ Terminals	1; Type A PTC or Klixon / Thermoclick 4 3 1 3 normally-open contacts (NO) / 1 changeover contact (CO) 1 3 A 1 A Vertical (can be rotated +/- 90° and tilted forward or backward +/- 22.5°) screw fixing 393 mm 210 mm 203 mm 10 mm 0 mm 100 mm 75 mm 5 mm

width of connection bar maximum	45 mm
wire length for thermistor connection	10 111111
with conductor cross-section = 0.5 mm² maximum	50 m
with conductor cross-section = 1.5 mm² maximum	150 m
with conductor cross-section = 2.5 mm² maximum	250 m
type of connectable conductor cross-sections	200 111
for DIN cable lug for main contacts stranded	2x (50 240 mm²)
for DIN cable lug for main contacts finely stranded	2x (70 240 mm²)
type of connectable conductor cross-sections	ZX (10 210 mm)
for control circuit solid	2x (0.25 1.5 mm²)
for control circuit finely stranded with core end processing	2x (0.25 1.5 mm²)
at AWG cables for control circuit solid	2x (24 16)
at AWG cables for control circuit finely stranded with core end processing	2x (24 16)
wire length	
 between soft starter and motor maximum 	800 m
at the digital inputs at DC maximum	1 000 m
tightening torque	
for main contacts with screw-type terminals	14 24 N·m
for auxiliary and control contacts with screw-type	0.8 1.2 N·m
terminals	
tightening torque [lbf·in]	404 040 lbf in
for main contacts with screw-type terminals	124 210 lbf·in
for auxiliary and control contacts with screw-type terminals	7 10.3 lbf·in
Ambient conditions	
installation altitude at height above sea level maximum	5 000 m; Derating as of 1000 m, see catalog
ambient temperature	o coo, Dotaining do ci. 1000, coo catalog
during operation	-25 +60 °C; Please observe derating at temperatures of 40 °C or
samily operation	above
during storage and transport	-40 +80 °C
environmental category	
 during operation acc. to IEC 60721 	3K6 (no ice formation, only occasional condensation), 3C3 (no salt
4 150 00704	mist), 3S2 (sand must not get into the devices), 3M6
during storage acc. to IEC 60721	1K6 (only occasional condensation), 1C2 (no salt mist), 1S2 (sand must not get inside the devices), 1M4
during transport acc. to IEC 60721	2K2, 2C1, 2S1, 2M2 (max. fall height 0.3 m)
EMC emitted interference	acc. to IEC 60947-4-2: Class A
Communication/ Protocol	
communication module is supported	
PROFINET standard	Yes
PROFINET high-feature	Yes
• EtherNet/IP	Yes
Modbus RTU	Yes
Modbus TCP	
• PROFIBUS	Yes
UL/CSA ratings	Yes Yes
manufacturer's article number	
manufacturer's article number	
manufacturer's article number • of the fuse — usable for Standard Faults up to 575/600 V according to UL — usable for High Faults up to 575/600 V according to UL	Yes
manufacturer's article number ● of the fuse — usable for Standard Faults up to 575/600 V according to UL — usable for High Faults up to 575/600 V according to UL — usable for Standard Faults at inside-delta circuit up to 575/600 V according to UL	Type: Class J / L, max. 1600 A; Iq = 30 kA Type: Class J / L, max. 1200 A; Iq = 100 kA Type: Class J / L, max. 1600 A; Iq = 30 kA
manufacturer's article number ● of the fuse — usable for Standard Faults up to 575/600 V according to UL — usable for High Faults up to 575/600 V according to UL — usable for Standard Faults at inside-delta circuit up to 575/600 V according to UL — usable for High Faults at inside-delta circuit up to 575/600 V according to UL	Type: Class J / L, max. 1600 A; Iq = 30 kA Type: Class J / L, max. 1200 A; Iq = 100 kA
manufacturer's article number ● of the fuse — usable for Standard Faults up to 575/600 V according to UL — usable for High Faults up to 575/600 V according to UL — usable for Standard Faults at inside-delta circuit up to 575/600 V according to UL — usable for High Faults at inside-delta circuit up to 575/600 V according to UL operating power [hp] for 3-phase motors	Type: Class J / L, max. 1600 A; Iq = 30 kA Type: Class J / L, max. 1200 A; Iq = 100 kA Type: Class J / L, max. 1600 A; Iq = 30 kA Type: Class J / L, max. 1200 A; Iq = 100 kA
 manufacturer's article number of the fuse — usable for Standard Faults up to 575/600 V according to UL — usable for High Faults up to 575/600 V according to UL — usable for Standard Faults at inside-delta circuit up to 575/600 V according to UL — usable for High Faults at inside-delta circuit up to 575/600 V according to UL 	Type: Class J / L, max. 1600 A; Iq = 30 kA Type: Class J / L, max. 1200 A; Iq = 100 kA Type: Class J / L, max. 1600 A; Iq = 30 kA

• at 460/480 V at 50 °C rated value	400 hp
 at 200/208 V at inside-delta circuit at 50 °C rated value 	300 hp
 at 220/230 V at inside-delta circuit at 50 °C rated value 	350 hp
 at 460/480 V at inside-delta circuit at 50 °C rated value 	750 hp
contact rating of auxiliary contacts according to UL	R300-B300
Safety related data	
protection class IP on the front acc. to IEC 60529	IP00; IP20 with cover
touch protection on the front acc. to IEC 60529	finger-safe, for vertical contact from the front with cover
electromagnetic compatibility	acc. to IEC 60947-4-2
ATEX	
certificate of suitability	
• ATEX	Yes
• IECEx	Yes
 according to ATEX directive 2014/34/EU 	BVS 18 ATEX F 003 X
type of protection according to ATEX directive 2014/34/EU	II (2)G [Ex eb Gb] [Ex db Gb] [Ex pxb Gb], II (2)D [Ex tb Db] [Ex pxb Db], I (M2) [Ex db Mb]
hardware fault tolerance acc. to IEC 61508 relating to ATEX	0
PFDavg with low demand rate acc. to IEC 61508 relating to ATEX	0.008
PFHD with high demand rate acc. to EN 62061 relating to ATEX	0.0000005 1/h
Safety Integrity Level (SIL) acc. to IEC 61508 relating to ATEX	SIL1
T1 value for proof test interval or service life acc. to IEC 61508 relating to ATEX	3 y
Certificates/ approvals	

Certificates/ approvals

General Product Approval

EMC

For use in hazardous locations













IECEx

For use in hazardous locations **Declaration of Conformity**

Test Certificates

Marine / Shipping





Type Test Certificates/Test Report







Marine / Shipping

other





Confirmation

Further information

Information- and Downloadcenter (Catalogs, Brochures,...)

https://www.siemens.com/ic10

Industry Mall (Online ordering system)

https://mall.industry.siemens.com/mall/en/en/Catalog/product?mlfb=3RW5548-2HA04

Cax online generator

http://support.automation.siemens.com/WW/CAXorder/default.aspx?lang=en&mlfb=3RW5548-2HA04

Service&Support (Manuals, Certificates, Characteristics, FAQs,...) https://support.industry.siemens.com/cs/ww/en/ps/3RW5548-2HA04

Image database (product images, 2D dimension drawings, 3D models, device circuit diagrams, EPLAN macros, ...) http://www.automation.siemens.com/bilddb/cax_de.aspx?mlfb=3RW5548-2HA04&lang=en

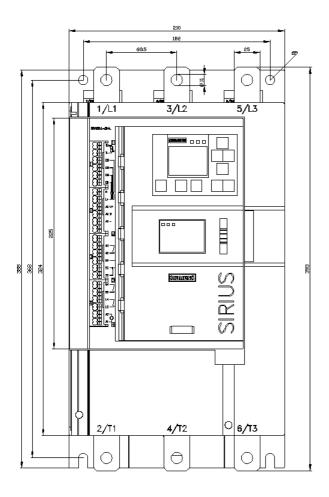
Characteristic: Tripping characteristics, I²t, Let-through current https://support.industry.siemens.com/cs/ww/en/ps/3RW5548-2HA04/char

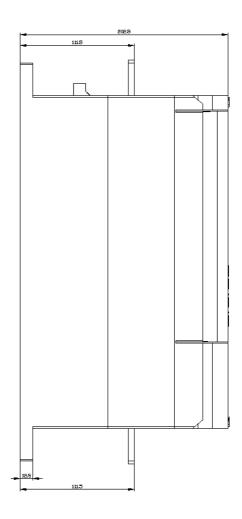
Characteristic: Installation altitude

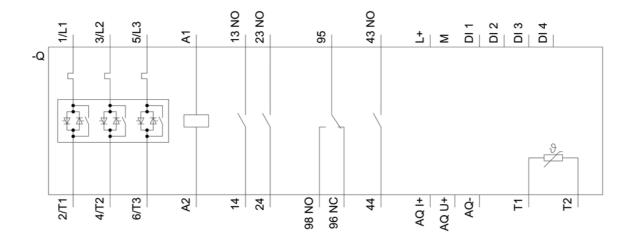
 $\underline{http://www.automation.siemens.com/bilddb/index.aspx?view=Search\&mlfb=3RW5548-2HA04\&objecttype=14\&gridview=view1}$

Simulation Tool for Soft Starters (STS)

https://support.industry.siemens.com/cs/ww/en/view/101494917







last modified: 3/9/2021 🖸