SIEMENS

Data sheet 3RW5216-3TC14



SIRIUS soft starter 200-480 V 32 A, 110-250 V AC spring-type terminals Thermistor input

product brand name	SIRIUS
product category	Hybrid switching devices
product designation	Soft starter
product type designation	3RW52
manufacturer's article number	
 of standard HMI module usable 	3RW5980-0HS00
 of high feature HMI module usable 	3RW5980-0HF00
 of communication module PROFINET standard usable 	3RW5980-0CS00
 of communication module PROFIBUS usable 	3RW5980-0CP00
 of communication module Modbus TCP usable 	3RW5980-0CT00
 of communication module Modbus RTU usable 	3RW5980-0CR00
 of communication module Ethernet/IP 	3RW5980-0CE00
 of circuit breaker usable at 400 V 	3RV2032-4VA10; Type of coordination 1, Iq = 65 kA, CLASS 10
 of circuit breaker usable at 500 V 	3RV2032-4VA10; Type of coordination 1, Iq = 10 kA, CLASS 10
 of circuit breaker usable at 400 V at inside-delta circuit 	3RV2032-4JA10; Type of coordination 1, Iq = 65 kA, CLASS 10
 of circuit breaker usable at 500 V at inside-delta circuit 	3RV2032-4JA10; Type of coordination 1, Iq = 10 kA, CLASS 10
 of the gG fuse usable up to 690 V 	3NA3824-6; Type of coordination 1, Iq = 65 kA
 of the gG fuse usable at inside-delta circuit up to 500 V 	3NA3824-6; Type of coordination 1, Iq = 65 kA
 of full range R fuse link for semiconductor protection usable up to 690 V 	3NE1818-0; Type of coordination 2, Iq = 65 kA
 of back-up R fuse link for semiconductor protection usable up to 690 V 	3NE8022-1; Type of coordination 2, Iq = 65 kA
eneral technical data	

General technical data	
starting voltage [%]	30 100 %
stopping voltage [%]	50 50 %
start-up ramp time of soft starter	0 20 s
current limiting value [%] adjustable	130 700 %
certificate of suitability	
CE marking	Yes
 UL approval 	Yes
CSA approval	Yes
product component is supported	
HMI-Standard	Yes
HMI-High Feature	Yes
product feature integrated bypass contact system	Yes
number of controlled phases	3
trip class	CLASS 10A (default) / 10E / 20E; acc. to IEC 60947-4-2

hoffening the to the first transfer to the	
buffering time in the event of power failure	400
for main current circuit	100 ms
for control circuit	100 ms
insulation voltage rated value	600 V
degree of pollution	3, acc. to IEC 60947-4-2
impulse voltage rated value	6 kV
blocking voltage of the thyristor maximum	1 600 V
service factor	1
surge voltage resistance rated value	6 kV
maximum permissible voltage for safe isolation	
between main and auxiliary circuit	600 V
shock resistance	15 g / 11 ms, from 12 g / 11 ms with potential contact lifting
vibration resistance	15 mm to 6 Hz; 2g to 500 Hz
utilization category acc. to IEC 60947-4-2	AC 53a
reference code acc. to IEC 81346-2	Q
Substance Prohibitance (Date)	15.02.2018 00:00:00
product function	
ramp-up (soft starting)	Yes
ramp-down (soft stop)	Yes
Soft Torque	Yes
 adjustable current limitation 	Yes
 pump ramp down 	Yes
 intrinsic device protection 	Yes
motor overload protection	Yes; Full motor protection (thermistor motor protection and electronic motor overload protection)
 evaluation of thermistor motor protection 	Yes; Type A PTC or Klixon / Thermoclick
• inside-delta circuit	Yes
auto-RESET	Yes
manual RESET	Yes
• remote reset	Yes; By turning off the control supply voltage
 communication function 	Yes
 operating measured value display 	Yes; Only in conjunction with special accessories
error logbook	Yes; Only in conjunction with special accessories
 via software parameterizable 	No
 via software configurable 	Yes
PROFlenergy	Yes; in connection with the PROFINET Standard communication module
• firmware update	Yes
 removable terminal for control circuit 	Yes
 torque control 	No
analog output	No
Power Electronics	
operational current	
at 40 °C rated value	32 A
• at 50 °C rated value	28 A
• at 60 °C rated value	26 A
operational current at inside-delta circuit	
at 40 °C rated value	55.4 A
at 50 °C rated value	49 A
at 60 °C rated value	45 A
operating voltage	
• rated value	200 480 V
at inside-delta circuit rated value	200 480 V
relative negative tolerance of the operating voltage	-15 %
relative positive tolerance of the operating voltage	10 %
relative negative tolerance of the operating voltage at	-15 %
inside-delta circuit	
relative positive tolerance of the operating voltage at inside-delta circuit	10 %
operating power for 3-phase motors	
 at 230 V at 40 °C rated value 	7.5 kW

at 220 V at incide delte dissett at 40 00	45 IAM
at 230 V at inside-delta circuit at 40 °C rated value t 400 V at 40 °C rated value	15 kW
at 400 V at 40 °C rated value	15 kW
at 400 V at inside-delta circuit at 40 °C rated value	22 kW
Operating frequency 1 rated value	50 Hz
Operating frequency 2 rated value	60 Hz
relative negative tolerance of the operating frequency	-10 %
relative positive tolerance of the operating frequency	10 %
adjustable motor current	
 at rotary coding switch on switch position 1 	14 A
 at rotary coding switch on switch position 2 	15.2 A
 at rotary coding switch on switch position 3 	16.4 A
 at rotary coding switch on switch position 4 	17.6 A
 at rotary coding switch on switch position 5 	18.8 A
 at rotary coding switch on switch position 6 	20 A
 at rotary coding switch on switch position 7 	21.2 A
 at rotary coding switch on switch position 8 	22.4 A
 at rotary coding switch on switch position 9 	23.6 A
 at rotary coding switch on switch position 10 	24.8 A
 at rotary coding switch on switch position 11 	26 A
 at rotary coding switch on switch position 12 	27.2 A
 at rotary coding switch on switch position 13 	28.4 A
 at rotary coding switch on switch position 14 	29.6 A
 at rotary coding switch on switch position 15 	30.8 A
 at rotary coding switch on switch position 16 	32 A
minimum	14 A
adjustable motor current	
 for inside-delta circuit at rotary coding switch on switch position 1 	24.2 A
 for inside-delta circuit at rotary coding switch on switch position 2 	26.3 A
 for inside-delta circuit at rotary coding switch on switch position 3 	28.4 A
 for inside-delta circuit at rotary coding switch on switch position 4 	30.5 A
 for inside-delta circuit at rotary coding switch on switch position 5 	32.6 A
 for inside-delta circuit at rotary coding switch on switch position 6 	34.6 A
 for inside-delta circuit at rotary coding switch on switch position 7 	36.7 A
 for inside-delta circuit at rotary coding switch on switch position 8 	38.8 A
 for inside-delta circuit at rotary coding switch on switch position 9 	40.9 A
 for inside-delta circuit at rotary coding switch on switch position 10 	43 A
 for inside-delta circuit at rotary coding switch on switch position 11 	45 A
 for inside-delta circuit at rotary coding switch on switch position 12 	47.1 A
 for inside-delta circuit at rotary coding switch on switch position 13 	49.2 A
for inside-delta circuit at rotary coding switch on switch position 14	51.3 A
for inside-delta circuit at rotary coding switch on switch position 15 for inside delta circuit at rotary coding switch on	53.3 A
for inside-delta circuit at rotary coding switch on switch position 16 the delta circuit reliables	55.4 A
at inside-delta circuit minimum	24.2 A
minimum load [%]	15 %; Relative to smallest settable le
power loss [W] for rated value of the current at AC	22.14/
• at 40 °C after startup	22 W
• at 50 °C after startup	21 W
at 60 °C after startup	20 W

power loss [W] at AC at current limitation 350 %	
 at 40 °C during startup 	531 W
 at 50 °C during startup 	449 W
at 60 °C during startup	395 W
Control circuit/ Control	
type of voltage of the control supply voltage	AC
control supply voltage at AC	
● at 50 Hz	110 250 V
● at 60 Hz	110 250 V
relative negative tolerance of the control supply voltage at AC at 50 Hz	-15 %
relative positive tolerance of the control supply voltage at AC at 50 Hz	10 %
relative negative tolerance of the control supply voltage at AC at 60 Hz	-15 %
relative positive tolerance of the control supply voltage at AC at 60 Hz	10 %
control supply voltage frequency	50 60 Hz
relative negative tolerance of the control supply voltage frequency	-10 %
relative positive tolerance of the control supply voltage frequency	10 %
control supply current in standby mode rated value	30 mA
holding current in bypass operation rated value	75 mA
locked-rotor current at close of bypass contact maximum	0.17 A
inrush current peak at application of control supply voltage maximum	12.2 A
duration of inrush current peak at application of control supply voltage	2.2 ms
design of the overvoltage protection	Varistor
design of short-circuit protection for control circuit	4 A gG fuse (Icu=1 kA), 6 A quick-acting fuse (Icu=1 kA), C1 miniature
design of short-circuit protection for control circuit	circuit breaker (Icu= 600 A), C6 miniature circuit breaker (Icu= 300 A); Is not part of scope of supply
	circuit breaker (Icu= 600 A), C6 miniature circuit breaker (Icu= 300 A); Is
Inputs/ Outputs	circuit breaker (Icu= 600 A), C6 miniature circuit breaker (Icu= 300 A); Is not part of scope of supply
Inputs/ Outputs number of digital inputs	circuit breaker (Icu= 600 A), C6 miniature circuit breaker (Icu= 300 A); Is not part of scope of supply
Inputs/ Outputs number of digital inputs number of inputs for thermistor connection	circuit breaker (Icu= 600 A), C6 miniature circuit breaker (Icu= 300 A); Is not part of scope of supply 1 1; Type A PTC or Klixon / Thermoclick
Inputs/ Outputs number of digital inputs number of inputs for thermistor connection number of digital outputs	circuit breaker (Icu= 600 A), C6 miniature circuit breaker (Icu= 300 A); Is not part of scope of supply 1 1; Type A PTC or Klixon / Thermoclick 3
Inputs/ Outputs number of digital inputs number of inputs for thermistor connection number of digital outputs • not parameterizable	circuit breaker (Icu= 600 A), C6 miniature circuit breaker (Icu= 300 A); Is not part of scope of supply 1 1; Type A PTC or Klixon / Thermoclick 3 2
Inputs/ Outputs number of digital inputs number of inputs for thermistor connection number of digital outputs • not parameterizable digital output version	circuit breaker (Icu= 600 A), C6 miniature circuit breaker (Icu= 300 A); Is not part of scope of supply 1 1; Type A PTC or Klixon / Thermoclick 3 2 2 normally-open contacts (NO) / 1 changeover contact (CO)
Inputs/ Outputs number of digital inputs number of inputs for thermistor connection number of digital outputs • not parameterizable digital output version number of analog outputs	circuit breaker (Icu= 600 A), C6 miniature circuit breaker (Icu= 300 A); Is not part of scope of supply 1 1; Type A PTC or Klixon / Thermoclick 3 2
Inputs/ Outputs number of digital inputs number of inputs for thermistor connection number of digital outputs • not parameterizable digital output version number of analog outputs switching capacity current of the relay outputs	circuit breaker (Icu= 600 A), C6 miniature circuit breaker (Icu= 300 A); Is not part of scope of supply 1 1; Type A PTC or Klixon / Thermoclick 3 2 2 normally-open contacts (NO) / 1 changeover contact (CO) 0
Inputs/ Outputs number of digital inputs number of inputs for thermistor connection number of digital outputs • not parameterizable digital output version number of analog outputs switching capacity current of the relay outputs • at AC-15 at 250 V rated value	circuit breaker (Icu= 600 A), C6 miniature circuit breaker (Icu= 300 A); Is not part of scope of supply 1 1; Type A PTC or Klixon / Thermoclick 3 2 2 normally-open contacts (NO) / 1 changeover contact (CO) 0 3 A
Inputs/ Outputs number of digital inputs number of inputs for thermistor connection number of digital outputs • not parameterizable digital output version number of analog outputs switching capacity current of the relay outputs • at AC-15 at 250 V rated value • at DC-13 at 24 V rated value	circuit breaker (Icu= 600 A), C6 miniature circuit breaker (Icu= 300 A); Is not part of scope of supply 1 1; Type A PTC or Klixon / Thermoclick 3 2 2 normally-open contacts (NO) / 1 changeover contact (CO) 0
Inputs/ Outputs number of digital inputs number of inputs for thermistor connection number of digital outputs • not parameterizable digital output version number of analog outputs switching capacity current of the relay outputs • at AC-15 at 250 V rated value • at DC-13 at 24 V rated value Installation/ mounting/ dimensions	circuit breaker (Icu= 600 A), C6 miniature circuit breaker (Icu= 300 A); Is not part of scope of supply 1 1; Type A PTC or Klixon / Thermoclick 3 2 2 normally-open contacts (NO) / 1 changeover contact (CO) 0 3 A 1 A
Inputs/ Outputs number of digital inputs number of inputs for thermistor connection number of digital outputs • not parameterizable digital output version number of analog outputs switching capacity current of the relay outputs • at AC-15 at 250 V rated value • at DC-13 at 24 V rated value	circuit breaker (Icu= 600 A), C6 miniature circuit breaker (Icu= 300 A); Is not part of scope of supply 1 1; Type A PTC or Klixon / Thermoclick 3 2 2 normally-open contacts (NO) / 1 changeover contact (CO) 0 3 A
Inputs/ Outputs number of digital inputs number of inputs for thermistor connection number of digital outputs • not parameterizable digital output version number of analog outputs switching capacity current of the relay outputs • at AC-15 at 250 V rated value • at DC-13 at 24 V rated value Installation/ mounting/ dimensions	circuit breaker (Icu= 600 A), C6 miniature circuit breaker (Icu= 300 A); Is not part of scope of supply 1 1; Type A PTC or Klixon / Thermoclick 3 2 2 normally-open contacts (NO) / 1 changeover contact (CO) 0 3 A 1 A with vertical mounting surface +/-90° rotatable, with vertical mounting
Inputs/ Outputs number of digital inputs number of inputs for thermistor connection number of digital outputs • not parameterizable digital output version number of analog outputs switching capacity current of the relay outputs • at AC-15 at 250 V rated value • at DC-13 at 24 V rated value Installation/ mounting/ dimensions mounting position	circuit breaker (Icu= 600 A), C6 miniature circuit breaker (Icu= 300 A); Is not part of scope of supply 1 1; Type A PTC or Klixon / Thermoclick 3 2 2 normally-open contacts (NO) / 1 changeover contact (CO) 0 3 A 1 A with vertical mounting surface +/-90° rotatable, with vertical mounting surface +/- 22.5° tiltable to the front and back
Inputs/ Outputs number of digital inputs number of inputs for thermistor connection number of digital outputs • not parameterizable digital output version number of analog outputs switching capacity current of the relay outputs • at AC-15 at 250 V rated value • at DC-13 at 24 V rated value Installation/ mounting/ dimensions mounting position fastening method	circuit breaker (Icu= 600 A), C6 miniature circuit breaker (Icu= 300 A); Is not part of scope of supply 1 1; Type A PTC or Klixon / Thermoclick 3 2 2 normally-open contacts (NO) / 1 changeover contact (CO) 0 3 A 1 A with vertical mounting surface +/-90° rotatable, with vertical mounting surface +/- 22.5° tiltable to the front and back screw fixing
Inputs/ Outputs number of digital inputs number of inputs for thermistor connection number of digital outputs • not parameterizable digital output version number of analog outputs switching capacity current of the relay outputs • at AC-15 at 250 V rated value • at DC-13 at 24 V rated value Installation/ mounting/ dimensions mounting position fastening method height	circuit breaker (Icu= 600 A), C6 miniature circuit breaker (Icu= 300 A); Is not part of scope of supply 1 1; Type A PTC or Klixon / Thermoclick 3 2 2 normally-open contacts (NO) / 1 changeover contact (CO) 0 3 A 1 A with vertical mounting surface +/-90° rotatable, with vertical mounting surface +/- 22.5° tiltable to the front and back screw fixing 275 mm
Inputs/ Outputs number of digital inputs number of inputs for thermistor connection number of digital outputs • not parameterizable digital output version number of analog outputs switching capacity current of the relay outputs • at AC-15 at 250 V rated value • at DC-13 at 24 V rated value Installation/ mounting/ dimensions mounting position fastening method height width	circuit breaker (Icu= 600 A), C6 miniature circuit breaker (Icu= 300 A); Is not part of scope of supply 1 1; Type A PTC or Klixon / Thermoclick 3 2 2 normally-open contacts (NO) / 1 changeover contact (CO) 0 3 A 1 A with vertical mounting surface +/-90° rotatable, with vertical mounting surface +/- 22.5° tiltable to the front and back screw fixing 275 mm 170 mm
Inputs/ Outputs number of digital inputs number of inputs for thermistor connection number of digital outputs • not parameterizable digital output version number of analog outputs switching capacity current of the relay outputs • at AC-15 at 250 V rated value • at DC-13 at 24 V rated value Installation/ mounting/ dimensions mounting position fastening method height width depth	circuit breaker (Icu= 600 A), C6 miniature circuit breaker (Icu= 300 A); Is not part of scope of supply 1 1; Type A PTC or Klixon / Thermoclick 3 2 2 normally-open contacts (NO) / 1 changeover contact (CO) 0 3 A 1 A with vertical mounting surface +/-90° rotatable, with vertical mounting surface +/- 22.5° tiltable to the front and back screw fixing 275 mm 170 mm
Inputs/ Outputs number of digital inputs number of inputs for thermistor connection number of digital outputs • not parameterizable digital output version number of analog outputs switching capacity current of the relay outputs • at AC-15 at 250 V rated value • at DC-13 at 24 V rated value Installation/ mounting/ dimensions mounting position fastening method height width depth required spacing with side-by-side mounting	circuit breaker (Icu= 600 A), C6 miniature circuit breaker (Icu= 300 A); Is not part of scope of supply 1 1; Type A PTC or Klixon / Thermoclick 3 2 2 normally-open contacts (NO) / 1 changeover contact (CO) 0 3 A 1 A with vertical mounting surface +/-90° rotatable, with vertical mounting surface +/- 22.5° tiltable to the front and back screw fixing 275 mm 170 mm 152 mm
Inputs/ Outputs number of digital inputs number of inputs for thermistor connection number of digital outputs • not parameterizable digital output version number of analog outputs switching capacity current of the relay outputs • at AC-15 at 250 V rated value • at DC-13 at 24 V rated value Installation/ mounting/ dimensions mounting position fastening method height width depth required spacing with side-by-side mounting • forwards	circuit breaker (Icu= 600 A), C6 miniature circuit breaker (Icu= 300 A); Is not part of scope of supply 1 1; Type A PTC or Klixon / Thermoclick 3 2 2 normally-open contacts (NO) / 1 changeover contact (CO) 0 3 A 1 A with vertical mounting surface +/-90° rotatable, with vertical mounting surface +/- 22.5° tiltable to the front and back screw fixing 275 mm 170 mm 152 mm
Inputs/ Outputs number of digital inputs number of inputs for thermistor connection number of digital outputs • not parameterizable digital output version number of analog outputs switching capacity current of the relay outputs • at AC-15 at 250 V rated value • at DC-13 at 24 V rated value Installation/ mounting/ dimensions mounting position fastening method height width depth required spacing with side-by-side mounting • forwards • backwards	circuit breaker (Icu= 600 A), C6 miniature circuit breaker (Icu= 300 A); Is not part of scope of supply 1 1; Type A PTC or Klixon / Thermoclick 3 2 2 normally-open contacts (NO) / 1 changeover contact (CO) 0 3 A 1 A with vertical mounting surface +/-90° rotatable, with vertical mounting surface +/- 22.5° tiltable to the front and back screw fixing 275 mm 170 mm 152 mm
Inputs/ Outputs number of digital inputs number of inputs for thermistor connection number of digital outputs • not parameterizable digital output version number of analog outputs switching capacity current of the relay outputs • at AC-15 at 250 V rated value • at DC-13 at 24 V rated value Installation/ mounting/ dimensions mounting position fastening method height width depth required spacing with side-by-side mounting • forwards • backwards • upwards	circuit breaker (Icu= 600 A), C6 miniature circuit breaker (Icu= 300 A); Is not part of scope of supply 1 1; Type A PTC or Klixon / Thermoclick 3 2 2 normally-open contacts (NO) / 1 changeover contact (CO) 0 3 A 1 A with vertical mounting surface +/-90° rotatable, with vertical mounting surface +/- 22.5° tiltable to the front and back screw fixing 275 mm 170 mm 152 mm 10 mm 0 mm 0 mm
Inputs/ Outputs number of digital inputs number of inputs for thermistor connection number of digital outputs • not parameterizable digital output version number of analog outputs switching capacity current of the relay outputs • at AC-15 at 250 V rated value • at DC-13 at 24 V rated value Installation/ mounting/ dimensions mounting position fastening method height width depth required spacing with side-by-side mounting • forwards • backwards • upwards • downwards	circuit breaker (Icu= 600 A), C6 miniature circuit breaker (Icu= 300 A); Is not part of scope of supply 1 1; Type A PTC or Klixon / Thermoclick 3 2 2 normally-open contacts (NO) / 1 changeover contact (CO) 0 3 A 1 A with vertical mounting surface +/-90° rotatable, with vertical mounting surface +/- 22.5° tiltable to the front and back screw fixing 275 mm 170 mm 152 mm 10 mm 0 mm 100 mm 75 mm 5 mm
Inputs/ Outputs number of digital inputs number of inputs for thermistor connection number of digital outputs • not parameterizable digital output version number of analog outputs switching capacity current of the relay outputs • at AC-15 at 250 V rated value • at DC-13 at 24 V rated value Installation/ mounting/ dimensions mounting position fastening method height width depth required spacing with side-by-side mounting • forwards • backwards • upwards • downwards • at the side weight without packaging	circuit breaker (Icu= 600 A), C6 miniature circuit breaker (Icu= 300 A); Is not part of scope of supply 1 1; Type A PTC or Klixon / Thermoclick 3 2 2 normally-open contacts (NO) / 1 changeover contact (CO) 0 3 A 1 A with vertical mounting surface +/-90° rotatable, with vertical mounting surface +/- 22.5° tiltable to the front and back screw fixing 275 mm 170 mm 152 mm 10 mm 0 mm 100 mm 75 mm
Inputs/ Outputs number of digital inputs number of inputs for thermistor connection number of digital outputs • not parameterizable digital output version number of analog outputs switching capacity current of the relay outputs • at AC-15 at 250 V rated value • at DC-13 at 24 V rated value Installation/ mounting/ dimensions mounting position fastening method height width depth required spacing with side-by-side mounting • forwards • backwards • upwards • downwards • at the side weight without packaging Connections/ Terminals	circuit breaker (Icu= 600 A), C6 miniature circuit breaker (Icu= 300 A); Is not part of scope of supply 1 1; Type A PTC or Klixon / Thermoclick 3 2 2 normally-open contacts (NO) / 1 changeover contact (CO) 0 3 A 1 A with vertical mounting surface +/-90° rotatable, with vertical mounting surface +/- 22.5° tiltable to the front and back screw fixing 275 mm 170 mm 152 mm 10 mm 0 mm 100 mm 75 mm 5 mm
Inputs/ Outputs number of digital inputs number of inputs for thermistor connection number of digital outputs • not parameterizable digital output version number of analog outputs switching capacity current of the relay outputs • at AC-15 at 250 V rated value • at DC-13 at 24 V rated value Installation/ mounting/ dimensions mounting position fastening method height width depth required spacing with side-by-side mounting • forwards • backwards • upwards • downwards • at the side weight without packaging Connections/ Terminals type of electrical connection	circuit breaker (Icu= 600 A), C6 miniature circuit breaker (Icu= 300 A); Is not part of scope of supply 1 1; Type A PTC or Klixon / Thermoclick 3 2 2 normally-open contacts (NO) / 1 changeover contact (CO) 0 3 A 1 A with vertical mounting surface +/-90° rotatable, with vertical mounting surface +/- 22.5° tiltable to the front and back screw fixing 275 mm 170 mm 152 mm 10 mm 0 mm 100 mm 75 mm 5 mm 2.3 kg
Inputs/ Outputs number of digital inputs number of inputs for thermistor connection number of digital outputs • not parameterizable digital output version number of analog outputs switching capacity current of the relay outputs • at AC-15 at 250 V rated value • at DC-13 at 24 V rated value Installation/ mounting/ dimensions mounting position fastening method height width depth required spacing with side-by-side mounting • forwards • backwards • upwards • downwards • at the side weight without packaging Connections/ Terminals	circuit breaker (Icu= 600 A), C6 miniature circuit breaker (Icu= 300 A); Is not part of scope of supply 1 1; Type A PTC or Klixon / Thermoclick 3 2 2 normally-open contacts (NO) / 1 changeover contact (CO) 0 3 A 1 A with vertical mounting surface +/-90° rotatable, with vertical mounting surface +/- 22.5° tiltable to the front and back screw fixing 275 mm 170 mm 152 mm 10 mm 0 mm 100 mm 75 mm 5 mm

wire length for thermistor connection	F0
• with conductor cross-section = 0.5 mm² maximum	50 m
with conductor cross-section = 1.5 mm² maximum	150 m
with conductor cross-section = 2.5 mm² maximum	250 m
type of connectable conductor cross-sections	
for main contacts	
— solid	2x (1.0 2.5 mm²), 2x (2.5 10 mm²)
 finely stranded with core end processing 	2x (1.0 2.5 mm²), 2x (2.5 6.0 mm²)
at AWG cables for main current circuit solid	2x (16 12), 2x (14 8)
type of connectable conductor cross-sections	
for control circuit solid	2x (0.25 1.5 mm²)
for control circuit finely stranded with core end processing	2x (0.25 1.5 mm²)
 processing at AWG cables for control circuit solid 	2x (24 16)
at AWG cables for control circuit finely stranded with	2x (24 16)
core end processing	2. (24 10)
wire length	
between soft starter and motor maximum	800 m
at the digital inputs at AC maximum	100 m
tightening torque	
for main contacts with screw-type terminals	2 2.5 N·m
for auxiliary and control contacts with screw-type	0.8 1.2 N·m
terminals	
tightening torque [lbf·in]	
 for main contacts with screw-type terminals 	18 22 lbf·in
 for auxiliary and control contacts with screw-type 	7 10.3 lbf·in
terminals	
Ambient conditions	
installation altitude at height above sea level maximum	5 000 m; Derating as of 1000 m, see catalog
ambient temperature	
during operation	-25 +60 °C; Please observe derating at temperatures of 40 °C or
- during storage and transport	above
during storage and transport	-40 +80 °C
environmental category	3K6 (no ice formation, only conscional condensation), 3C2 (no salt
 during operation acc. to IEC 60721 	3K6 (no ice formation, only occasional condensation), 3C3 (no salt mist), 3S2 (sand must not get into the devices), 3M6
during storage acc. to IEC 60721	1K6 (only occasional condensation), 1C2 (no salt mist), 1S2 (sand must
3 3	not get inside the devices), 1M4
 during transport acc. to IEC 60721 	2K2, 2C1, 2S1, 2M2 (max. fall height 0.3 m)
EMC emitted interference	acc. to IEC 60947-4-2: Class A
Communication/ Protocol	
communication module is supported	
 PROFINET standard 	Yes
EtherNet/IP	Yes
 Modbus RTU 	Yes
 Modbus TCP 	Yes
• PROFIBUS	Yes
UL/CSA ratings	
manufacturer's article number	
of circuit breaker	
 usable for Standard Faults at 460/480 V according to UL 	Siemens type: 3RV2742, max. 70 A or 3VA51, max. 100 A; Iq = 5 kA
 usable for High Faults at 460/480 V according to UL 	Siemens type: 3RV2742, max.40 A or 3VA51, max. 60 A; lq max = 65 kA
 usable for Standard Faults at 460/480 V at inside-delta circuit according to UL 	Siemens type: 3RV2742, max. 70 A or 3VA51, max. 100 A; Iq = 5 kA
 usable for High Faults at 460/480 V at inside- delta circuit according to UL 	Siemens type: 3VA51, max. 60 A; lq max = 65 kA
 usable for Standard Faults at 575/600 V according to UL 	Siemens type: 3RV2742, max. 70 A or 3VA51, max. 100 A; Iq = 5 kA
 usable for Standard Faults at 575/600 V at inside-delta circuit according to UL 	Siemens type: 3RV2742, max. 70 A or 3VA51, max. 100 A; Iq = 5 kA
of the fuse	

- usable for Standard Faults up to 575/600 V Type: Class RK5 / K5, max. 125 A; Iq = 5 kA according to UL — usable for High Faults up to 575/600 V Type: Class J / L, max. 125 A; Iq = 100 kA according to UL - usable for Standard Faults at inside-delta Type: Class RK5 / K5, max. 125 A; Iq = 5 kA circuit up to 575/600 V according to UL - usable for High Faults at inside-delta circuit up Type: Class J / L, max. 125 A; Iq = 100 kA to 575/600 V according to UL operating power [hp] for 3-phase motors at 200/208 V at 50 °C rated value 7.5 hp at 220/230 V at 50 °C rated value 10 hp • at 460/480 V at 50 °C rated value 20 hp • at 200/208 V at inside-delta circuit at 50 °C rated 15 hp value at 220/230 V at inside-delta circuit at 50 °C rated 15 hp value • at 460/480 V at inside-delta circuit at 50 °C rated 30 hp contact rating of auxiliary contacts according to UL R300-B300 Safety related data IP20 protection class IP on the front acc. to IEC 60529 touch protection on the front acc. to IEC 60529 finger-safe, for vertical contact from the front electromagnetic compatibility in accordance with IEC 60947-4-2

Certificates/ approvals

General Product Approval

EMC

Declaration of Conformity













Test Certificates

Marine / Shipping

Type Test Certificates/Test Report











other

Confirmation

Further information

Information- and Downloadcenter (Catalogs, Brochures,...)

https://www.siemens.com/ic10

Industry Mall (Online ordering system)

https://mall.industry.siemens.com/mall/en/en/Catalog/product?mlfb=3RW5216-3TC14

Cax online generator

http://support.automation.siemens.com/WW/CAXorder/default.aspx?lang=en&mlfb=3RW5216-3TC14

Service&Support (Manuals, Certificates, Characteristics, FAQs,...)

https://support.industry.siemens.com/cs/ww/en/ps/3RW5216-3TC14

Image database (product images, 2D dimension drawings, 3D models, device circuit diagrams, EPLAN macros, ...)

http://www.automation.siemens.com/bilddb/cax_de.aspx?mlfb=3RW5216-3TC14&lang=en

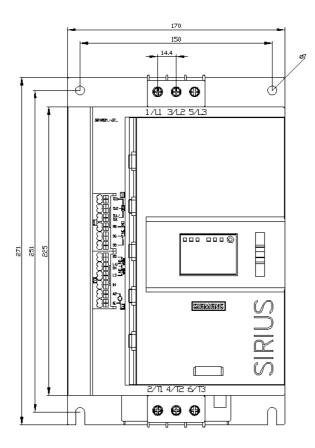
 $\label{lem:characteristic:} \textbf{Characteristics}, \textbf{I}^{\textbf{2}}\textbf{t}, \textbf{Let-through current}$


https://support.industry.siemens.com/cs/ww/en/ps/3RW5216-3TC14/char

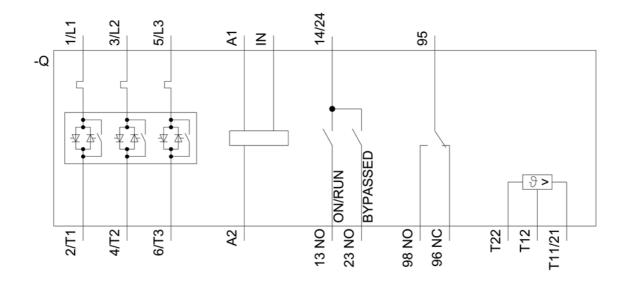
Characteristic: Installation altitude

 $\underline{\text{http://www.automation.siemens.com/bilddb/index.aspx?view=Search\&mlfb=3RW5216-3TC14\&objecttype=14\&gridview=view1}$

Simulation Tool for Soft Starters (STS)







last modified: 8/10/2021 🖸