SIEMENS

Data sheet 3RH1921-1EA02



first lateral auxiliary switch 2 NC contacts, screw terminal, for contactors 3RT1

General technical data			
product brand name	SIRIUS		
suitability for use	Contactor relay and power contactor		
protection class IP on the front	IP20		
ambient temperature			
 during storage 	-55 +80 °C		
during operation	-25 +60 °C		
mechanical service life (switching cycles) typical	10 000 000		
electrical endurance (switching cycles) at AC-15 at 230 V typical	200 000		
contact reliability of auxiliary contacts	1 faulty switching per 100 million (17 V, 1 mA)		
insulation voltage with degree of pollution 3 at AC rated value	500 V		
surge voltage resistance rated value	6 kV		
Auxiliary circuit			
number of NC contacts for auxiliary contacts			
instantaneous contact	2		
number of NO contacts for auxiliary contacts			
instantaneous contact	0		
operational current of auxiliary contacts at AC-12			
● at 24 V	10 A		
● at 230 V	10 A		
• maximum	10 A		
operational current			
 of auxiliary contacts 			
— at AC-14			
— at 125 V	6 A		
— at 250 V	6 A		
— at AC-15			
— at 24 V	6 A		
— at 230 V	6 A		
— at 400 V	3 A		
operational current			
 of auxiliary contacts at DC-12 — at 24 V 	10 A		
— at 24 V — at 110 V	3 A		
— at 110 V — at 220 V	1 A		
 with 2 current paths in series at DC-12 			

— at 24 V rated value	10 A		
— at 60 V rated value	10 A		
— at 110 V rated value	4 A		
— at 220 V rated value	2 A		
— at 440 V rated value	1.3 A		
 with 3 current paths in series at DC-12 			
— at 24 V rated value	10 A		
— at 60 V rated value	10 A		
— at 110 V rated value	10 A		
— at 220 V rated value	3.6 A		
— at 440 V rated value	2.5 A		
operational current			
of auxiliary contacts at DC-13			
— at 24 V	6 A		
— at 60 V	2 A		
— at 110 V	1 A		
— at 220 V	0.3 A		
	0.0 A		
 with 2 current paths in series at DC-13 at 24 V rated value 	10 Δ		
— at 24 v rated value — at 60 V rated value	10 A 3.5 A		
— at 110 V rated value	1.3 A		
— at 220 V rated value	0.9 A		
— at 440 V rated value	0.2 A		
• with 3 current paths in series at DC-13	40.4		
— at 24 V rated value	10 A		
— at 60 V rated value	4.7 A		
— at 110 V rated value	3 A		
— at 220 V rated value	1.2 A		
— at 440 V rated value	0.5 A		
Installation/ mounting/ dimensions			
fastening method	snap-on mounting		
width	10 mm		
height	80 mm		
depth	71 mm		
Connections/ Terminals			
type of electrical connection for auxiliary and control circuit	screw-type terminals		
type of connectable conductor cross-sections			
 for auxiliary contacts 			
— finely stranded			
 — with core end processing 	2x (0.5 1.5 mm²), 2x (0.75 2.5 mm²)		
at AWG cables for auxiliary contacts	2x (20 16), 2x (18 14)		
Safety related data			
product function mirror contact acc. to IEC 60947-4-1	Yes		
• note	with 3RT1		
product function positively driven operation acc. to IEC 60947-5-1	No		
Certificates/ approvals			
General Product Approval		Functional Safety/Safety of Machinery	Declaration of Conformity
SE UL	EAC	Type Examination Certificate	C € _{EG-Konf} .

Conformity

UK Declaration of Conformity

Type Test Certificates/Test Report

Special Test Certificate







Marine / Shipping

other

Railway







Confirmation

Special Test Certific-<u>ate</u>

Information- and Downloadcenter (Catalogs, Brochures,...)

https://www.siemens.com/ic10

Industry Mall (Online ordering system)

https://mall.industry.siemens.com/mall/en/en/Catalog/product?mlfb=3RH1921-1EA02

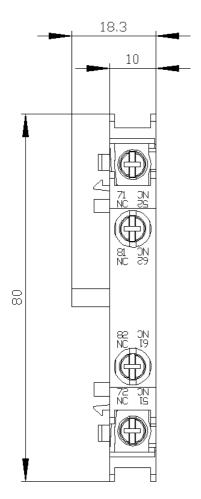
Cax online generator

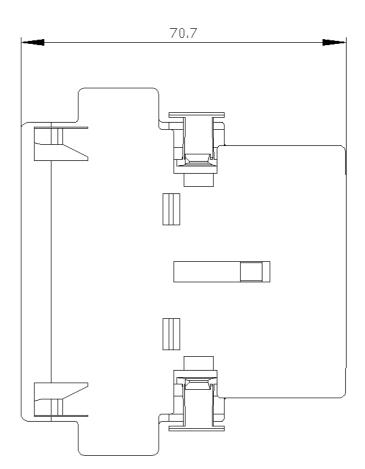
http://support.automation.siemens.com/WW/CAXorder/default.aspx?lang=en&mlfb=3RH1921-1EA02

Service&Support (Manuals, Certificates, Characteristics, FAQs,...)

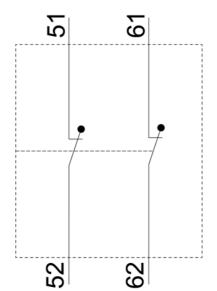
https://support.industry.siemens.com/cs/ww/en/ps/3RH1921-1EA02

Image database (product images, 2D dimension drawings, 3D models, device circuit diagrams, EPLAN macros, ...) http://www.automation.siemens.com/bilddb/cax de.aspx?mlfb=3RH1921-1EA02&lang=en

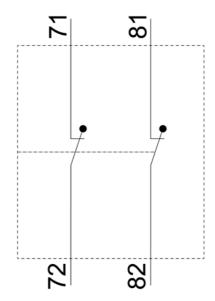




Links / left



Rechts / right



last modified: 1/8/2021 🖸