SIEMENS

Data sheet

3RT1926-2EC31



solid-state time-delayed front-side auxiliary switch Time range 5...100 s, 100 ... 127 V AC, 1 NO contact, 1 NC contact ON delay, for 3RT1

product brand name	SIRIUS		
product designation	auxiliary switch		
design of the product	slow-operating		
product type designation	3RT19		
General technical data			
size of contactor can be combined company-specific	S0 S12		
product component semi-conductor output	No		
product extension required remote control	No		
product extension optional remote control	No		
insulation voltage for overvoltage category III according to IEC 60664 with degree of pollution 3 rated value	300 V		
degree of pollution	3		
surge voltage resistance rated value	4 000 V		
shock resistance acc. to IEC 60068-2-27	11g / 15 ms		
vibration resistance acc. to IEC 60068-2-6	10 55 Hz: 0.35 mm		
mechanical service life (switching cycles) typical	10 000 000		
electrical endurance (switching cycles) at AC-15 at 230 V typical	100 000		
adjustable time	5 100 s		
relative setting accuracy relating to full-scale value	15 %		
recovery time	150 ms		
reference code acc. to IEC 81346-2	К		
relative repeat accuracy	1 %		
Substance Prohibitance (Date)	01.07.2006 00:00:00		
Product Function			
product function star-delta circuit	No		
Control circuit/ Control	_		
type of voltage of the control supply voltage	AC		
control supply voltage 1 at AC			
• at 50 Hz	100 127 V		
• at 60 Hz	100 127 V		
control supply voltage frequency 1	50 60 Hz		
operating range factor control supply voltage rated value at AC at 50 Hz			
initial value	0.85		
● full-scale value	1.1		
operating range factor control supply voltage rated value at AC at 60 Hz			

e initial value	0.85
• initial value	1.1
full-scale value Switching Function	1.1
switching function	Von
ON-delay	Yes
ON-delay/instantaneous contact	No
 passing make contact passing make contact/instantaneous contact 	No
 passing make contact/instantaneous contact OFE delay 	No
OFF delay switching function	NO
flashing symmetrically with interval	No
start/instantaneous	INO .
 flashing symmetrically with interval start 	No
 flashing symmetrically with pulse start/instantaneous 	No
 flashing symmetrically with pulse start 	No
 flashing asymmetrically with interval start 	No
 flashing asymmetrically with pulse start 	No
switching function	
 constant clock cycle with pulse start 	No
 constant clock cycle with interval start 	No
switching function	
 variably clocked with pulse start 	No
variably clocked with interval start	No
switching function	
 star-delta circuit with delay time 	No
star-delta circuit	No
switching function with control signal	
additive ON-delay	No
 passing break contact 	No
 passing break contact/instantaneous 	No
• OFF delay	No
OFF delay/instantaneous	No
pulse delayed	No
pulse delayed/instantaneous	No
• pulse-shaping	No
 pulse-shaping/instantaneous 	No
additive ON-delay/instantaneous	No
• ON-delay/OFF-delay	No
ON-delay/OFF-delay/instantaneous	No
passing make contact	No
passing make contact/instantaneous contact	No
switching function of interval relay with control signal	
retrotriggerable with deactivated control signal/instantaneous contact	No
retrotriggerable with switched-on control signal	No
 retrotriggerable with switched-on control signal/instantaneous contact 	No
retriggerable with deactivated control signal	No
design of the control terminal non-floating	No
Short-circuit protection	
design of the fuse link for short-circuit protection of the auxiliary switch required	fuse gL/gG: 4 A
Auxiliary circuit	
number of NC contacts	
 delayed switching 	1
instantaneous contact	0
number of NO contacts	
 delayed switching 	1

	0			
instantaneous contact	0			
number of CO contacts				
 delayed switching 	0			
instantaneous contact	0			
operational current of auxiliary contacts at AC-15				
• maximum	3 A			
operational current of auxiliary contacts as NC				
contact at AC-15				
• at 24 V	3 A			
• at 250 V	3 A			
operational current of auxiliary contacts as NO				
contact at AC-15				
• at 24 V	3 A			
• at 250 V	3 A			
operational current of auxiliary contacts at DC-13				
• at 24 V	1 A			
• at 125 V	0.2 A			
• at 250 V	0.1 A			
Inputs/ Outputs				
product function				
 at the relay outputs switchover delayed/without 	No			
delay				
non-volatile	No			
Electromagnetic compatibility				
EMC immunity acc. to IEC 61812-1	EN 61000-6-2			
conducted interference				
 due to burst acc. to IEC 61000-4-4 	2 kV network connection / 1 kV control connection			
 due to conductor-earth surge acc. to IEC 61000-4-5 	2 kV			
 due to conductor-conductor surge acc. to IEC 61000-4-5 	1 kV			
01000 + 0				
field-based interference acc. to IEC 61000-4-3	10 V/m			
field-based interference acc. to IEC 61000-4-3	10 V/m 4 kV/ contact discharge / 8 kV/ air discharge			
electrostatic discharge acc. to IEC 61000-4-2	10 V/m 4 kV contact discharge / 8 kV air discharge			
electrostatic discharge acc. to IEC 61000-4-2 Safety related data	4 kV contact discharge / 8 kV air discharge			
electrostatic discharge acc. to IEC 61000-4-2 Safety related data protection class IP on the front acc. to IEC 60529	4 kV contact discharge / 8 kV air discharge			
electrostatic discharge acc. to IEC 61000-4-2 Safety related data protection class IP on the front acc. to IEC 60529 type of insulation	4 kV contact discharge / 8 kV air discharge IP20 Basic insulation			
electrostatic discharge acc. to IEC 61000-4-2 Safety related data protection class IP on the front acc. to IEC 60529 type of insulation category acc. to EN 954-1	4 kV contact discharge / 8 kV air discharge			
electrostatic discharge acc. to IEC 61000-4-2 Safety related data protection class IP on the front acc. to IEC 60529 type of insulation category acc. to EN 954-1 Connections/ Terminals	4 kV contact discharge / 8 kV air discharge IP20 Basic insulation			
electrostatic discharge acc. to IEC 61000-4-2 Safety related data protection class IP on the front acc. to IEC 60529 type of insulation category acc. to EN 954-1	4 kV contact discharge / 8 kV air discharge IP20 Basic insulation			
electrostatic discharge acc. to IEC 61000-4-2 Safety related data protection class IP on the front acc. to IEC 60529 type of insulation category acc. to EN 954-1 Connections/ Terminals product component removable terminal for auxiliary	4 kV contact discharge / 8 kV air discharge IP20 Basic insulation none			
electrostatic discharge acc. to IEC 61000-4-2 Safety related data protection class IP on the front acc. to IEC 60529 type of insulation category acc. to EN 954-1 Connections/ Terminals product component removable terminal for auxiliary and control circuit	4 kV contact discharge / 8 kV air discharge IP20 Basic insulation none No			
electrostatic discharge acc. to IEC 61000-4-2 Safety related data protection class IP on the front acc. to IEC 60529 type of insulation category acc. to EN 954-1 Connections/ Terminals product component removable terminal for auxiliary and control circuit type of electrical connection for auxiliary and control circuit	4 kV contact discharge / 8 kV air discharge IP20 Basic insulation none No			
electrostatic discharge acc. to IEC 61000-4-2 Safety related data protection class IP on the front acc. to IEC 60529 type of insulation category acc. to EN 954-1 Connections/ Terminals product component removable terminal for auxiliary and control circuit type of electrical connection for auxiliary and control circuit type of connectable conductor cross-sections	4 kV contact discharge / 8 kV air discharge IP20 Basic insulation none No screw-type terminals			
electrostatic discharge acc. to IEC 61000-4-2 Safety related data protection class IP on the front acc. to IEC 60529 type of insulation category acc. to EN 954-1 Connections/ Terminals product component removable terminal for auxiliary and control circuit type of electrical connection for auxiliary and control circuit type of connectable conductor cross-sections solid 	4 kV contact discharge / 8 kV air discharge IP20 Basic insulation none No screw-type terminals 1x (0.5 4.0 mm ²), 2x (0.5 2.5 mm ²)			
electrostatic discharge acc. to IEC 61000-4-2 Safety related data protection class IP on the front acc. to IEC 60529 type of insulation category acc. to EN 954-1 Connections/ Terminals product component removable terminal for auxiliary and control circuit type of electrical connection for auxiliary and control circuit type of connectable conductor cross-sections solid finely stranded with core end processing 	4 kV contact discharge / 8 kV air discharge IP20 Basic insulation none No screw-type terminals 1x (0.5 4.0 mm ²), 2x (0.5 2.5 mm ²) 1x (0.5 2.5 mm ²), 2x (0.5 1.5 mm ²)			
electrostatic discharge acc. to IEC 61000-4-2 Safety related data protection class IP on the front acc. to IEC 60529 type of insulation category acc. to EN 954-1 Connections/ Terminals product component removable terminal for auxiliary and control circuit type of electrical connection for auxiliary and control circuit type of connectable conductor cross-sections solid finely stranded with core end processing at AWG cables solid 	4 kV contact discharge / 8 kV air discharge IP20 Basic insulation none No screw-type terminals 1x (0.5 4.0 mm ²), 2x (0.5 2.5 mm ²) 1x (0.5 2.5 mm ²), 2x (0.5 1.5 mm ²) 2x (20 14)			
electrostatic discharge acc. to IEC 61000-4-2 Safety related data protection class IP on the front acc. to IEC 60529 type of insulation category acc. to EN 954-1 Connections/ Terminals product component removable terminal for auxiliary and control circuit type of electrical connection for auxiliary and control circuit type of connectable conductor cross-sections • solid • finely stranded with core end processing • at AWG cables solid • at AWG cables stranded	4 kV contact discharge / 8 kV air discharge IP20 Basic insulation none No screw-type terminals 1x (0.5 4.0 mm ²), 2x (0.5 2.5 mm ²) 1x (0.5 2.5 mm ²), 2x (0.5 1.5 mm ²) 2x (20 14)			
electrostatic discharge acc. to IEC 61000-4-2 Safety related data protection class IP on the front acc. to IEC 60529 type of insulation category acc. to EN 954-1 Connections/ Terminals product component removable terminal for auxiliary and control circuit type of electrical connection for auxiliary and control circuit type of connectable conductor cross-sections solid finely stranded with core end processing at AWG cables solid at AWG cables stranded connectable conductor cross-section solid 	4 kV contact discharge / 8 kV air discharge IP20 Basic insulation none No screw-type terminals 1x (0.5 4.0 mm ²), 2x (0.5 2.5 mm ²) 1x (0.5 2.5 mm ²), 2x (0.5 1.5 mm ²) 2x (20 14) 2x (20 14)			
electrostatic discharge acc. to IEC 61000-4-2 Safety related data protection class IP on the front acc. to IEC 60529 type of insulation category acc. to EN 954-1 Connections/ Terminals product component removable terminal for auxiliary and control circuit type of electrical connection for auxiliary and control circuit type of connectable conductor cross-sections solid finely stranded with core end processing at AWG cables solid at AWG cables stranded connectable conductor cross-section solid at AWG cables stranded connectable conductor cross-section solid at AWG cables stranded AWG cables stranded connectable conductor cross-section solid finely stranded with core end processing	4 kV contact discharge / 8 kV air discharge IP20 Basic insulation none No screw-type terminals 1x (0.5 4.0 mm ²), 2x (0.5 2.5 mm ²) 1x (0.5 2.5 mm ²), 2x (0.5 1.5 mm ²) 2x (20 14) 2x (20 14) 0.5 4 m ²			
electrostatic discharge acc. to IEC 61000-4-2 Safety related data protection class IP on the front acc. to IEC 60529 type of insulation category acc. to EN 954-1 Connections/ Terminals product component removable terminal for auxiliary and control circuit type of electrical connection for auxiliary and control circuit type of connectable conductor cross-sections • solid • finely stranded with core end processing • at AWG cables stranded connectable conductor cross-section • solid • at AWG cables stranded connectable conductor cross-section • solid • finely stranded with core end processing • AWG cables stranded connectable conductor cross-section • solid • finely stranded with core end processing AWG number as coded connectable conductor cross section	4 kV contact discharge / 8 kV air discharge IP20 Basic insulation none No screw-type terminals 1x (0.5 4.0 mm²), 2x (0.5 2.5 mm²) 1x (0.5 2.5 mm²), 2x (0.5 1.5 mm²) 2x (20 14) 0.5 4 m² 0.5 2.5 m²			
electrostatic discharge acc. to IEC 61000-4-2 Safety related data protection class IP on the front acc. to IEC 60529 type of insulation category acc. to EN 954-1 Connections/ Terminals product component removable terminal for auxiliary and control circuit type of electrical connection for auxiliary and control circuit type of connectable conductor cross-sections • solid • finely stranded with core end processing • at AWG cables solid • at AWG cables stranded connectable conductor cross-section • solid • finely stranded with core end processing AWG number as coded connectable conductor cross section • solid	4 kV contact discharge / 8 kV air discharge IP20 Basic insulation none No Screw-type terminals 1x (0.5 4.0 mm ²), 2x (0.5 2.5 mm ²) 1x (0.5 2.5 mm ²), 2x (0.5 1.5 mm ²) 2x (20 14) 2x (20 14) 0.5 4 m ² 0.5 2.5 m ²			
electrostatic discharge acc. to IEC 61000-4-2 Safety related data protection class IP on the front acc. to IEC 60529 type of insulation category acc. to EN 954-1 Connections/ Terminals product component removable terminal for auxiliary and control circuit type of electrical connection for auxiliary and control circuit type of connectable conductor cross-sections • solid • finely stranded with core end processing • at AWG cables solid • at AWG cables stranded connectable conductor cross-section • solid • finely stranded with core end processing • at AWG cables stranded Connectable conductor cross-section • solid • finely stranded with core end processing AWG number as coded connectable conductor cross section • solid • stranded	4 kV contact discharge / 8 kV air discharge IP20 Basic insulation none No screw-type terminals 1x (0.5 4.0 mm²), 2x (0.5 2.5 mm²) 1x (0.5 2.5 mm²), 2x (0.5 1.5 mm²) 2x (20 14) 0.5 4 m² 0.5 2.5 m²			
electrostatic discharge acc. to IEC 61000-4-2 Safety related data protection class IP on the front acc. to IEC 60529 type of insulation category acc. to EN 954-1 Connections/ Terminals product component removable terminal for auxiliary and control circuit type of electrical connection for auxiliary and control circuit type of connectable conductor cross-sections • solid • finely stranded with core end processing • at AWG cables solid • at AWG cables stranded connectable conductor cross-section • solid • finely stranded with core end processing • at AWG cables stranded Connectable conductor cross-section • solid • finely stranded with core end processing AWG number as coded connectable conductor cross section • solid • stranded Installation/ mounting/ dimensions	4 kV contact discharge / 8 kV air discharge IP20 Basic insulation none No screw-type terminals 1x (0.5 4.0 mm²), 2x (0.5 2.5 mm²) 1x (0.5 2.5 mm²), 2x (0.5 1.5 mm²) 2x (20 14) 2x (20 14) 0.5 4 m² 0.5 2.5 m² 18 14 18 14			
electrostatic discharge acc. to IEC 61000-4-2 Safety related data protection class IP on the front acc. to IEC 60529 type of insulation category acc. to EN 954-1 Connections/ Terminals product component removable terminal for auxiliary and control circuit type of electrical connection for auxiliary and control circuit type of connectable conductor cross-sections solid finely stranded with core end processing at AWG cables solid at AWG cables stranded connectable conductor cross-section solid finely stranded with core end processing at AWG cables stranded AWG number as coded connectable conductor cross section solid stranded Installation/ mounting/ dimensions mounting position	4 kV contact discharge / 8 kV air discharge IP20 Basic insulation none No screw-type terminals 1x (0.5 4.0 mm²), 2x (0.5 2.5 mm²) 1x (0.5 2.5 mm²), 2x (0.5 1.5 mm²) 2x (20 14) 2x (20 14) 0.5 4 m² 0.5 2.5 m² 18 14 18 14 any			
electrostatic discharge acc. to IEC 61000-4-2 Safety related data protection class IP on the front acc. to IEC 60529 type of insulation category acc. to EN 954-1 Connections/ Terminals product component removable terminal for auxiliary and control circuit type of electrical connection for auxiliary and control circuit type of connectable conductor cross-sections solid finely stranded with core end processing at AWG cables solid at AWG cables stranded connectable conductor cross-section solid stranded connectable conductor cross-section solid finely stranded with core end processing AWG cables stranded connectable conductor cross-section solid solid stranded installation/ mounting/ dimensions mounting position fastening method	4 kV contact discharge / 8 kV air discharge			
electrostatic discharge acc. to IEC 61000-4-2 Safety related data protection class IP on the front acc. to IEC 60529 type of insulation category acc. to EN 954-1 Connections/ Terminals product component removable terminal for auxiliary and control circuit type of electrical connection for auxiliary and control circuit type of connectable conductor cross-sections • solid • finely stranded with core end processing • at AWG cables solid • at AWG cables stranded connectable conductor cross-section • solid • finely stranded with core end processing • at AWG cables stranded Connectable conductor cross-section • solid • finely stranded with core end processing AWG number as coded connectable conductor cross section • solid • stranded Installation/ mounting/ dimensions mounting position fastening method height	4 kV contact discharge / 8 kV air discharge IP20 Basic insulation none No screw-type terminals 1x (0.5 4.0 mm²), 2x (0.5 2.5 mm²) 1x (0.5 2.5 mm²), 2x (0.5 1.5 mm²) 2x (20 14) 2x (20 14) 0.5 4 m² 0.5 2.5 m² 18 14 18 14 any clip-on 46 mm			
electrostatic discharge acc. to IEC 61000-4-2 Safety related data protection class IP on the front acc. to IEC 60529 type of insulation category acc. to EN 954-1 Connections/ Terminals product component removable terminal for auxiliary and control circuit type of electrical connection for auxiliary and control circuit type of connectable conductor cross-sections • solid • finely stranded with core end processing • at AWG cables solid • at AWG cables stranded connectable conductor cross-section • solid • finely stranded with core end processing • at AWG cables stranded Connectable conductor cross-section • solid • finely stranded with core end processing AWG number as coded connectable conductor cross section • solid • stranded Installation/ mounting/ dimensions mounting position fastening method height width	4 kV contact discharge / 8 kV air discharge IP20 Basic insulation none No screw-type terminals 1x (0.5 4.0 mm²), 2x (0.5 2.5 mm²) 1x (0.5 4.0 mm²), 2x (0.5 2.5 mm²) 1x (0.5 4.0 mm²), 2x (0.5 1.5 mm²) 2x (20 14) 0.5 4 m² 0.5 4 m² 0.5 2.5 m² 18 14 18 14 any clip-on 46 mm 33 mm			
electrostatic discharge acc. to IEC 61000-4-2 Safety related data protection class IP on the front acc. to IEC 60529 type of insulation category acc. to EN 954-1 Connections/ Terminals product component removable terminal for auxiliary and control circuit type of electrical connection for auxiliary and control circuit type of connectable conductor cross-sections • solid • finely stranded with core end processing • at AWG cables solid • at AWG cables stranded connectable conductor cross-section • solid • finely stranded with core end processing • at AWG cables stranded Connectable conductor cross-section • solid • finely stranded with core end processing AWG number as coded connectable conductor cross section • solid • stranded Installation/ mounting/ dimensions mounting position fastening method height	4 kV contact discharge / 8 kV air discharge IP20 Basic insulation none No screw-type terminals 1x (0.5 4.0 mm²), 2x (0.5 2.5 mm²) 1x (0.5 2.5 mm²), 2x (0.5 1.5 mm²) 2x (20 14) 2x (20 14) 0.5 4 m² 0.5 2.5 m² 18 14 18 14 any clip-on 46 mm			

 with side-by-side 	de mounting					
— forwards			0 m			
- backwards	S		0 m			
— upwards			0 m			
- downward	ls		0 m			
— at the side	9		0 m			
 for grounded particular 	arts					
— forwards			0 m			
- backwards	s		0 m			
— upwards			0 m			
— at the side	e		0 m			
- downward	— downwards					
 for live parts 						
— forwards			0 m			
- backwards	S		0 m			
— upwards			0 m			
- downward	ls		0 m			
— at the side			0 m			
Ambient conditions						
	height above sea level	maximum	2 000	ງ m		
ambient temperatur			2 000	JIII		
			25			
	during operation			+60 °C		
during storage	-			+85 °C		
during transpor				+85 °C		
relative humidity durin Certificates/ approval			15	. 95 %		
SP		ሠ		FAC	Ø	Conformity Miscellaneous
CSA Declaration of	ccc	UL			RCM	
Conformity	Test Certificates			Marine / Shipping		
CE EG-Konf.	<u>Special Test Certific-</u> <u>ate</u>	Type Test Certific- ates/Test Report		ABS	PRS	RINA
Marine / Shipping		other			Railway	
RMRS	DNV-GL DNV-GL	<u>Confirmation</u>		Miscellaneous	Special Test Certific- ate	
Further information	ownloadcenter (Catalog	as Brochures)			

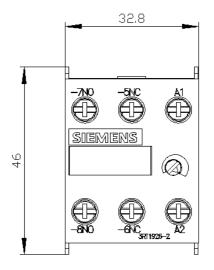
Industry Mall (Online ordering system) https://mall.industry.siemens.com/mall/en/en/Catalog/product?mlfb=3RT1926-2EC31

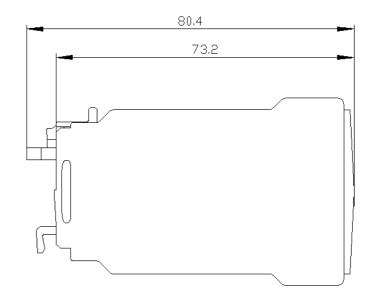
Cax online generator http://support.automation.siemens.com/WW/CAXorder/default.aspx?lang=en&mlfb=3RT1926-2EC31 Service&Support (Manuals, Certificates, Characteristics, FAQs,...)

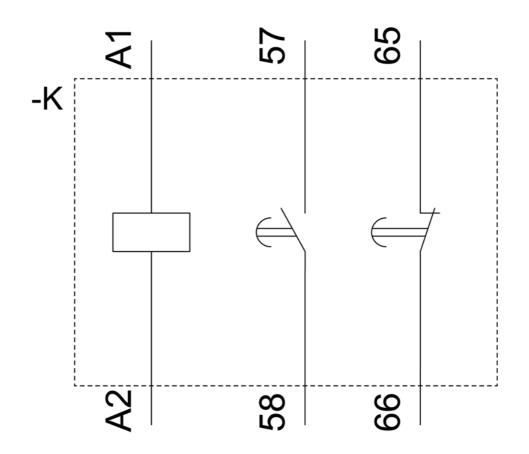
https://support.industry.siemens.com/cs/ww/en/ps/3RT1926-2EC31

Image database (product images, 2D dimension drawings, 3D models, device circuit diagrams, EPLAN macros, ...) <u>http://www.automation.siemens.com/bilddb/cax_de.aspx?mlfb=3RT1926-2EC31&lang=en</u> Characteristic: Derating

https://support.industry.siemens.com/cs/ww/en/ps/3RT1926-2EC31/manual







last modified:

12/19/2020 🖸