## SIEMENS

## Data sheet

## 3RT1926-2EJ21



solid-state time-delayed front-side auxiliary switch Time range 0.5...10 s, 24 V AC/DC, 1 NO contact, 1 NC contact ON delay, for 3RT1

product brand name	SIRIUS
product designation	auxiliary switch
design of the product	slow-operating
product type designation	3RT19
General technical data	
size of contactor can be combined company-specific	S0 S12
product component semi-conductor output	No
product extension required remote control	No
product extension optional remote control	No
insulation voltage for overvoltage category III according to IEC 60664 with degree of pollution 3 rated value	300 V
degree of pollution	3
surge voltage resistance rated value	4 000 V
shock resistance acc. to IEC 60068-2-27	11g / 15 ms
vibration resistance acc. to IEC 60068-2-6	10 55 Hz: 0.35 mm
mechanical service life (switching cycles) typical	10 000 000
electrical endurance (switching cycles) at AC-15 at 230 V typical	50 000
adjustable time	0.5 10 s
relative setting accuracy relating to full-scale value	15 %
recovery time	150 ms
reference code acc. to IEC 81346-2	К
relative repeat accuracy	1 %
Substance Prohibitance (Date)	01.07.2006 00:00:00
Product Function	
product function star-delta circuit	No
Control circuit/ Control	
type of voltage of the control supply voltage	AC/DC
control supply voltage 1 at AC	
• at 50 Hz rated value	24 V
• at 60 Hz rated value	24 V
control supply voltage frequency 1	50 60 Hz
control supply voltage 1	
at DC rated value	24 V
operating range factor control supply voltage rated value at DC	
initial value	0.85
• full-scale value	1.1

operating range factor control supply voltage rated value at AC at 50 Hz	
• initial value	0.85
full-scale value	0.05
operating range factor control supply voltage rated	
value at AC at 60 Hz	0.05
• initial value	0.85 1.1
• full-scale value	1.1
Switching Function	
switching function	N/
• ON-delay	Yes
<ul> <li>ON-delay/instantaneous contact</li> </ul>	No
passing make contact	No
passing make contact/instantaneous contact	No
OFF delay	No
switching function	
<ul> <li>flashing symmetrically with interval start/instantaneous</li> </ul>	No
<ul> <li>flashing symmetrically with interval start</li> </ul>	No
<ul> <li>flashing symmetrically with pulse start/instantaneous</li> </ul>	No
<ul> <li>flashing symmetrically with pulse start</li> </ul>	No
<ul> <li>flashing asymmetrically with interval start</li> </ul>	No
flashing asymmetrically with pulse start	No
switching function	
<ul> <li>constant clock cycle with pulse start</li> </ul>	No
<ul> <li>constant clock cycle with interval start</li> </ul>	No
switching function	
<ul> <li>variably clocked with pulse start</li> </ul>	No
<ul> <li>variably clocked with interval start</li> </ul>	No
switching function	
<ul> <li>star-delta circuit with delay time</li> </ul>	No
star-delta circuit	No
switching function with control signal	
<ul> <li>additive ON-delay</li> </ul>	No
<ul> <li>passing break contact</li> </ul>	No
<ul> <li>passing break contact/instantaneous</li> </ul>	No
OFF delay	No
<ul> <li>OFF delay/instantaneous</li> </ul>	No
pulse delayed	No
<ul> <li>pulse delayed/instantaneous</li> </ul>	No
pulse-shaping	No
pulse-shaping/instantaneous	No
additive ON-delay/instantaneous	No
<ul> <li>ON-delay/OFF-delay</li> </ul>	No
<ul> <li>ON-delay/OFF-delay/instantaneous</li> </ul>	No
<ul> <li>passing make contact</li> </ul>	No
<ul> <li>passing make contact/instantaneous contact</li> </ul>	No
switching function of interval relay with control signal	
<ul> <li>retrotriggerable with deactivated control signal/instantaneous contact</li> </ul>	No
retrotriggerable with switched-on control signal	No
<ul> <li>retrotriggerable with switched-on control signal/instantaneous contact</li> </ul>	No
retriggerable with deactivated control signal	No
design of the control terminal non-floating	No
Short-circuit protection	
design of the fuse link for short-circuit protection of the auxiliary switch required	fuse gL/gG: 4 A
Auxiliary circuit	

number of NC contacts	
<ul> <li>delayed switching</li> </ul>	1
<ul> <li>instantaneous contact</li> </ul>	0
number of NO contacts	
<ul> <li>delayed switching</li> </ul>	1
<ul> <li>instantaneous contact</li> </ul>	0
number of CO contacts	
<ul> <li>delayed switching</li> </ul>	0
instantaneous contact	0
operational current of auxiliary contacts at AC-15	
• maximum	3 A
operational current of auxiliary contacts as NC	
contact at AC-15	
• at 24 V	3 A
• at 250 V	3 A
operational current of auxiliary contacts as NO	
contact at AC-15	
• at 24 V	3 A
• at 250 V	3 A
operational current of auxiliary contacts at DC-13	
• at 24 V	1 A
• at 125 V	0.2 A
● at 250 V	0.1 A
Inputs/ Outputs	
product function	
<ul> <li>at the relay outputs switchover delayed/without</li> </ul>	No
delay	
non-volatile	No
Electromagnetic compatibility	
EMC immunity acc. to IEC 61812-1	EN 61000-6-2
conducted interference	
<ul> <li>due to burst acc. to IEC 61000-4-4</li> </ul>	2 kV network connection / 1 kV control connection
<ul> <li>due to conductor-earth surge acc. to IEC 61000-4-5</li> </ul>	2 kV
due to conductor-conductor surge acc. to IEC     61000-4-5	1 kV
field-based interference acc. to IEC 61000-4-3	10 V/m
electrostatic discharge acc. to IEC 61000-4-2	4 kV contact discharge / 8 kV air discharge
Safety related data	
protection class IP on the front acc. to IEC 60529	IP20
type of insulation	Basic insulation
category acc. to EN 954-1	none
Connections/ Terminals	
product component removable terminal for auxiliary and control circuit	No
type of electrical connection for auxiliary and control circuit	screw-type terminals
type of connectable conductor cross-sections	
• solid	1x (0.5 4.0 mm²), 2x (0.5 2.5 mm²)
<ul> <li>finely stranded with core end processing</li> </ul>	1x (0.5 2.5 mm²), 2x (0.5 1.5 mm²)
at AWG cables solid	2x (20 14)
<ul> <li>at AWG cables stranded</li> </ul>	2x (20 14)
connectable conductor cross-section	
• solid	0.5 4 m²
<ul> <li>finely stranded with core end processing</li> </ul>	0.5 2.5 m²
AWG number as coded connectable conductor cross section	
• solid	18 14
stranded	18 14
Installation/ mounting/ dimensions	
mounting position	any

fastening method			clip-			
height		46 n				
width		33 n				
depth			73 n	ım		
required spacing						
<ul> <li>with side-by-side</li> </ul>	de mounting					
— forwards			0 m			
- backward	S		0 m			
— upwards			0 m			
— downward	ds		0 m			
— at the side		0 m				
<ul> <li>for grounded p</li> </ul>	arts					
— forwards		0 m				
— backwards		0 m				
— upwards			0 m			
— at the side	e		0 m			
— downward	ds		0 m			
<ul> <li>for live parts</li> </ul>						
— forwards			0 m			
— backward	s		0 m			
— upwards			0 m			
— downward	ds		0 m			
— at the side	е		0 m			
nbient conditions						
nstallation altitude at	t height above sea level i	maximum	2 00	0 m		
mbient temperatu						
<ul> <li>during operation</li> </ul>			-25 .	+60 °C		
<ul> <li>during storage</li> </ul>			-40 +85 °C			
<ul> <li>during transpo</li> </ul>			-40 +85 °C			
elative humidity duri			15	. 95 %		
ertificates/ approva						
General Product A	pproval				EMC	Declaration of Conformity
(SP)		Ŵ		EAC	RCM	CE EG-Konf.
Declaration of Conformity	Test Certificates			Marine / Shipping		
<u>Miscellaneous</u>	<u>Special Test Certific-</u> <u>ate</u>	<u>Type Test Ce</u> ates/Test Re		ABS	PRS	RINA
Marine / Shipping		other			Railway	
RARS	DNV-GL DNV-GL	<u>Confirmati</u>	<u>on</u>	<u>Miscellaneous</u>	<u>Special Test Certific-</u> <u>ate</u>	

## https://www.siemens.com/ic10

Industry Mall (Online ordering system)

https://mall.industry.siemens.com/mall/en/en/Catalog/product?mlfb=3RT1926-2EJ21

Cax online generator

http://support.automation.siemens.com/WW/CAXorder/default.aspx?lang=en&mlfb=3RT1926-2EJ21

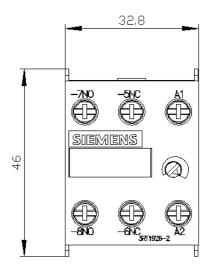
Service&Support (Manuals, Certificates, Characteristics, FAQs,...)

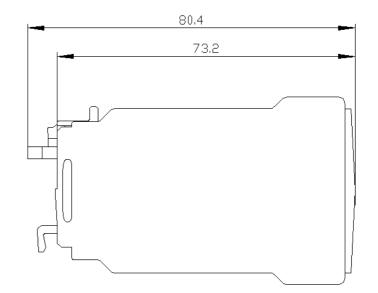
https://support.industry.siemens.com/cs/ww/en/ps/3RT1926-2EJ21

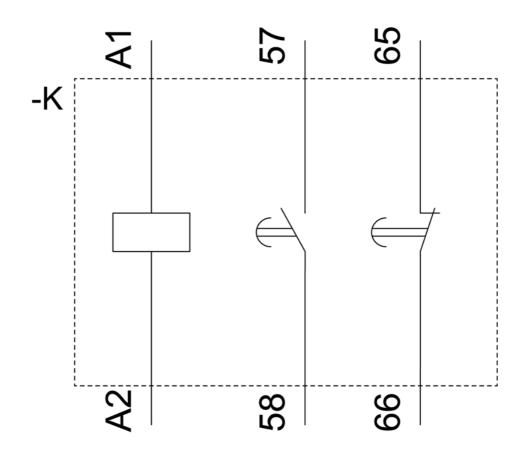
Image database (product images, 2D dimension drawings, 3D models, device circuit diagrams, EPLAN macros, ...) http://www.automation.siemens.com/bilddb/cax\_de.aspx?mlfb=3RT1926-2EJ21&lang=en

**Characteristic: Derating** 

https://support.industry.siemens.com/cs/ww/en/ps/3RT1926-2EJ21/manual







last modified:

12/19/2020 🖸