## SIEMENS

## Data sheet

## 3RW4055-6BB44



SIRIUS soft starter S6 134 A, 75 kW/400 V, 40 °C 200-460 V AC, 230 V AC Screw terminals !!! Phased-out product !!! Successor is SIRIUS 3RW5, Preferred successor type is >>3RW5055-6AB14<<

General technical data						
product brand name		SIRIUS				
product feature						
<ul> <li>integrated bypass contact system</li> </ul>		Yes				
thyristors		Yes				
product function						
intrinsic device protection		Yes				
<ul> <li>motor overload protection</li> </ul>	Yes					
<ul> <li>evaluation of thermistor motor protection</li> </ul>	No					
external reset		Yes				
<ul> <li>adjustable current limitation</li> </ul>		Yes				
inside-delta circuit		No				
product component motor brake output		No				
insulation voltage rated value	V	600				
degree of pollution		3, acc. to IEC 60947-4-2				
reference code acc. to DIN EN 61346-2		Q				
reference code acc. to DIN 40719 extended according to IEC 204-2 acc. to IEC 750		G				
Power Electronics						
product designation		Soft starter				
operational current						
<ul> <li>at 40 °C rated value</li> </ul>	А	134				
<ul> <li>at 50 °C rated value</li> </ul>	А	117				
• at 60 °C rated value	А	100				
yielded mechanical performance for 3-phase motors						
• at 230 V						
<ul> <li>— at standard circuit at 40 °C rated value</li> </ul>	W	37 000				
• at 400 V						
— at standard circuit at 40 °C rated value	W	75 000				
yielded mechanical performance [hp] for 3-phase AC motor at 200/208 V at standard circuit at 50 °C rated value	hp	30				
operating frequency rated value	Hz	50 60				
relative negative tolerance of the operating frequency	%	-10				
relative positive tolerance of the operating frequency	%	10				
operating voltage at standard circuit rated value	V	200 460				
relative negative tolerance of the operating voltage at standard circuit	%	-15				
relative positive tolerance of the operating voltage at standard circuit	%	10				
minimum load [%]	%	20				

	_			
adjustable motor current for motor overload protection minimum rated value	A	59		
continuous operating current [% of le] at 40 °C	%	115		
power loss [W] at operational current at 40 °C during operation typical	W	60		
Control circuit/ Control				
type of voltage of the control supply voltage		AC		
control supply voltage frequency 1 rated value	Hz	50		
control supply voltage frequency 2 rated value	– Hz	60		
relative negative tolerance of the control supply	%	-10		
voltage frequency				
relative positive tolerance of the control supply voltage frequency	%	10		
control supply voltage 1 at AC				
<ul> <li>at 50 Hz rated value</li> </ul>	V	230		
• at 60 Hz rated value	V	230		
relative negative tolerance of the control supply voltage at AC at 50 Hz	%	-15		
relative positive tolerance of the control supply voltage at AC at 50 Hz	%	10		
relative negative tolerance of the control supply voltage at AC at 60 Hz	%	-15		
relative positive tolerance of the control supply voltage at AC at 60 Hz	%	10		
display version for fault signal		red		
Mechanical data				
size of engine control device		S6		
width	mm	120		
height	mm	198		
depth	mm	250		
fastening method	_	screw fixing		
mounting position		With additional fan: With vertical mounting surface +/-90° rotatable, with vertical mounting surface +/- 22.5° tiltable to the front and back Without additional fan: With vertical mounting surface +/-10° rotatable, with vertical mounting surface +/- 10° t		
required spacing with side-by-side mounting				
upwards	mm	100		
• at the side	mm	5		
<ul> <li>downwards</li> </ul>	mm	75		
wire length maximum	m	300		
number of poles for main current circuit	-	3		
Connections/ Terminals				
type of electrical connection				
for main current circuit		busbar connection		
<ul> <li>for auxiliary and control circuit</li> </ul>		screw-type terminals		
number of NC contacts for auxiliary contacts		0		
number of NO contacts for auxiliary contacts		2		
number of CO contacts for auxiliary contacts		1		
type of connectable conductor cross-sections for main contacts for box terminal using the front clamping point • finely stranded with core end processing		16 70 mm <sup>2</sup>		
<ul> <li>finely stranded with core end processing</li> <li>finely stranded without core end processing</li> </ul>		16 70 mm <sup>2</sup>		
stranded		16 70 mm <sup>2</sup>		
type of connectable conductor cross-sections for main contacts for box terminal using the back clamping point				
<ul> <li>finely stranded with core end processing</li> </ul>		16 70 mm²		
<ul> <li>finely stranded without core end processing</li> </ul>		16 70 mm²		
stranded		16 70 mm²		
type of connectable conductor cross-sections for main contacts for box terminal using both clamping points				

<ul> <li>finely stranded with core end processing</li> </ul>		max. 1x 50 mm², 1x 70 mm²		
<ul> <li>finely stranded without core end processing</li> </ul>		max. 1x 50 mm², 1x 70 mm²		
stranded		max. 2x 70 mm <sup>2</sup>		
type of connectable conductor cross-sections at AWG cables for main contacts for box terminal				
<ul> <li>using the back clamping point</li> </ul>		6 2/0		
using the front clamping point		6 2/0		
using both clamping points		max. 2x 1/0		
type of connectable conductor cross-sections for DIN cable lug for main contacts	_			
• finely stranded		2x (16 95 mm²)		
• stranded		2x (25 120 mm <sup>2</sup> )		
type of connectable conductor cross-sections for auxiliary contacts	_		,	
• solid		2x (0.5 2.5 mm²)		
<ul> <li>finely stranded with core end processing</li> </ul>		2x (0.5 2.5 mm <sup>2</sup> )		
type of connectable conductor cross-sections at AWG cables	_	2x (0.0 1.0	, , , , , , , , , , , , , , , , , , , ,	
for main contacts		4 250 kcm	, il	
		4 250 kcmil		
<ul> <li>for auxiliary contacts</li> <li>for auxiliary contacts finally stranded with core and</li> </ul>		2x (20 14)		
<ul> <li>for auxiliary contacts finely stranded with core end processing</li> </ul>		2x (20 16)		
Ambient conditions				
installation altitude at height above sea level	m	5 000		
environmental category				
<ul> <li>during transport acc. to IEC 60721</li> </ul>		2K2, 2C1, 2S1, 2M2 (max. fall height 0.3 m)		
<ul> <li>during storage acc. to IEC 60721</li> </ul>		1K6 (only occasional condensation), 1C2 (no salt mist),		
• during operation acc. to IEC 60721		1S2 (sand must not get inside the devices), 1M4 3K6 (no formation of ice, no condensation), 3C3 (no salt mist), 3S2 (sand must not get into the devices), 3M6		
ambient temperature	_	11100), 002 (0		
during operation	°C	-25 +60		
• during operation • during storage °C		-25 +80		
derating temperature °C		40		
protection class IP on the front acc. to IEC 60529		IP00; IP20 with cover		
touch protection on the front acc. to IEC 60529	-	finger-safe, for vertical contact from the front with cover		
Certificates/ approvals		iniger care, i		
				E a succe in harmonia
General Product Approval			EMC	For use in hazard- ous locations
	、 、	rnr	A	
	)	tHL		X ATEX
Declaration of Conformity Test Certificates Marine / Sh	nipping		other	
Comorning				
CE Special Test Certific- ate Llove	İs		<b>Confirmation</b>	
EG-Konf. LRS	_	DIVISI		
UL/CSA ratings				
yielded mechanical performance [hp] for 3-phase AC motor				
<ul> <li>at 220/230 V</li> <li>— at standard circuit at 50 °C rated value</li> </ul>	hp	40		

hp

75

B300 / R300

Further information

Simulation Tool for Soft Starters (STS)

https://support.industry.siemens.com/cs/ww/en/view/101494917

Information- and Downloadcenter (Catalogs, Brochures,...)

https://www.siemens.com/ic10

Industry Mall (Online ordering system)

https://mall.industry.siemens.com/mall/en/en/Catalog/product?mlfb=3RW4055-6BB44

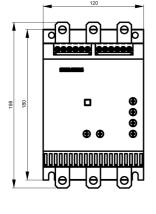
Cax online generator

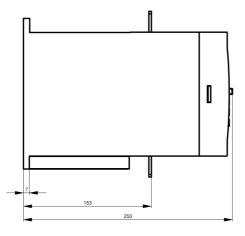
http://support.automation.siemens.com/WW/CAXorder/default.aspx?lang=en&mlfb=3RW4055-6BB44

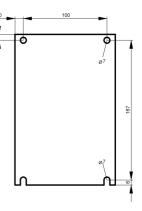
Service&Support (Manuals, Certificates, Characteristics, FAQs,...)

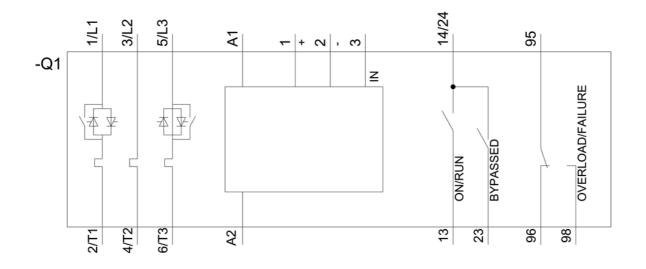
https://support.industry.siemens.com/cs/ww/en/ps/3RW4055-6BB44

Image database (product images, 2D dimension drawings, 3D models, device circuit diagrams, EPLAN macros, ...) <a href="http://www.automation.siemens.com/bilddb/cax\_de.aspx?mlfb=3RW4055-6BB44&lang=en">http://www.automation.siemens.com/bilddb/cax\_de.aspx?mlfb=3RW4055-6BB44&lang=en</a>









last modified:

12/15/2020 🖸