SIEMENS

Data sheet

3SU1401-1MC20-1CA1



SIRIUS ACT: terminal module (command and LED module), integrated LED red, for front plate mounting



product brand name	SIRIUS ACT
product designation	Terminal module
design of the product	with 2 contacts and integrated LED
product type designation	3SU1
Display	
display version	
 for diagnostic function: Supply voltage monitoring power LED 	Yes
 status Tx/Rx link 	No
General technical data	
product function	
 reverse polarity protection 	Yes; Ribbon cable can be rotated 180°.
diagnostics function	Yes
firmware version	1.0.0
hardware version	1
software version with STEP 7 in the TIA Portal required	V13 SP1 (V13 SP1 and V14 with HSP0132)
power loss [W] typical	0.115 W
degree of pollution	3
type of voltage	
 of the operating voltage 	DC
of the input voltage	DC
surge voltage resistance rated value	0.8 kV
consumed current	
• maximum	27 mA
rated value	23 mA
protection class IP	IP20
shock resistance	
 according to IEC 60068-2-27 	sinusoidal half-wave 15g / 11 ms
 for railway applications according to EN 61373 	Category 1, Class B
vibration resistance	
• according to IEC 60068-2-6	10 500 Hz: 5g
for railway applications according to EN 61373	Category 1, Class B
reference code according to IEC 81346-2	К
Substance Prohibitance (Date)	12/19/2016
SVHC substance name	Lead - 7439-92-1 Lead monoxide (lead oxide) - 1317-36-8
Weight	0.021 kg
Communication/ Protocol	

protocol is supported	
PROFIsafe protocol	No
Connections/ Terminals	
type of electrical connection	Insulation displacement connection
type of connectable conductor cross-sections	Ribbon cable 7-pole, 7 x 0.08 mm2
connectable conductor cross-section for auxiliary contacts	
 solid or stranded 	0.08 0.08 mm²
 finely stranded with core end processing maximum 	0.08 mm²
connectable conductor cross-section	
• solid	0.08 0.08 mm²
 solid with core end processing 	0.08 0.08 mm²
 finely stranded with core end processing 	0.08 0.08 mm²
 finely stranded without core end processing 	0.08 0.08 mm²
AWG number as coded connectable conductor cross section	28 28
amp	
color of the light source	red
Safety related data	
product function suitable for safety function	No
service life maximum	20 a
Ambient conditions	
ambient temperature	
 during operation 	-25 +60 °C
during storage	-40 +80 °C
environmental category during operation according to IEC 60721	3M6, 3S2, 3B2, 3K6 (with relative air humidity of 10 95%, no condensation in operation permitted)
explosion protection marking for intrinsic safety of related equipment EEx ia	No
explosion protection marking for intrinsic safety of related equipment EEx ib	No
Environmental footprint	
Environmental footprint Environmental Product Declaration(EPD)	Yes
· · · · · · · · · · · · · · · · · · ·	Yes 0.787 kg
Environmental Product Declaration(EPD)	
Environmental Product Declaration(EPD) Global Warming Potential [CO2 eq] total	0.787 kg
Environmental Product Declaration(EPD) Global Warming Potential [CO2 eq] total Global Warming Potential [CO2 eq] during manufacturing	0.787 kg 0.566 kg
Environmental Product Declaration(EPD) Global Warming Potential [CO2 eq] total Global Warming Potential [CO2 eq] during manufacturing Global Warming Potential [CO2 eq] during operation	0.787 kg 0.566 kg 0.235 kg
Environmental Product Declaration(EPD) Global Warming Potential [CO2 eq] total Global Warming Potential [CO2 eq] during manufacturing Global Warming Potential [CO2 eq] during operation Global Warming Potential [CO2 eq] after end of life	0.787 kg 0.566 kg 0.235 kg -0.015 kg
Environmental Product Declaration(EPD) Global Warming Potential [CO2 eq] total Global Warming Potential [CO2 eq] during manufacturing Global Warming Potential [CO2 eq] during operation Global Warming Potential [CO2 eq] after end of life Siemens Eco Profile (SEP)	0.787 kg 0.566 kg 0.235 kg -0.015 kg
Environmental Product Declaration(EPD) Global Warming Potential [CO2 eq] total Global Warming Potential [CO2 eq] during manufacturing Global Warming Potential [CO2 eq] during operation Global Warming Potential [CO2 eq] after end of life Siemens Eco Profile (SEP) Installation/ mounting/ dimensions	0.787 kg 0.566 kg 0.235 kg -0.015 kg Siemens EcoTech
Environmental Product Declaration(EPD) Global Warming Potential [CO2 eq] total Global Warming Potential [CO2 eq] during manufacturing Global Warming Potential [CO2 eq] during operation Global Warming Potential [CO2 eq] after end of life Siemens Eco Profile (SEP) nstallation/ mounting/ dimensions fastening method of modules and accessories	0.787 kg 0.566 kg 0.235 kg -0.015 kg Siemens EcoTech Front plate mounting
Environmental Product Declaration(EPD) Global Warming Potential [CO2 eq] total Global Warming Potential [CO2 eq] during manufacturing Global Warming Potential [CO2 eq] during operation Global Warming Potential [CO2 eq] after end of life Siemens Eco Profile (SEP) Installation/ mounting/ dimensions fastening method of modules and accessories height	0.787 kg 0.566 kg 0.235 kg -0.015 kg Siemens EcoTech Front plate mounting 32.6 mm

General Product Approval

Test Certificates

Confirmation









Type Test Certificates/Test Report

Test Certificates

other

Environment

Special Test Certific-<u>ate</u>

Confirmation



Siemens **EcoTech**



Environmental Confirmations

Further information

Information on the packaging

https://support.industry.siemens.com/cs/ww/en/view/109813875

Information- and Downloadcenter (Catalogs, Brochures,...) https://www.siemens.com/ic10

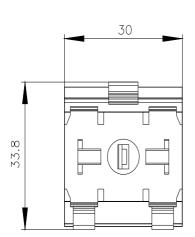
Industry Mall (Online ordering system)

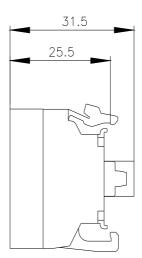
https://mall.industry.siemens.com/mall/en/en/Catalog/product?mlfb=3SU1401-1MC20-1CA1

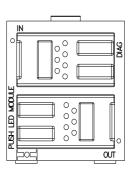
Cax online generator

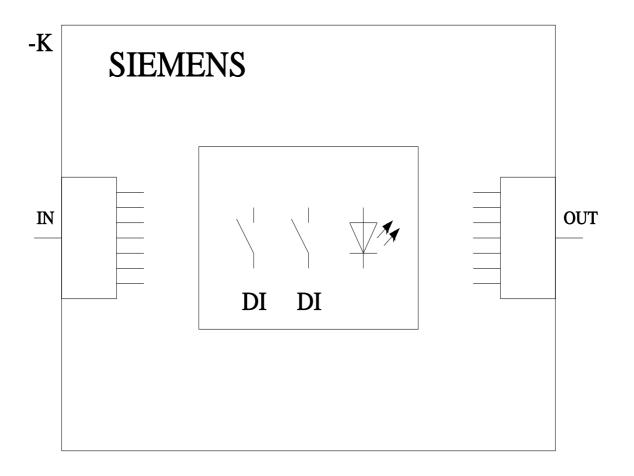
http://support.automation.siemens.com/WW/CAXorder/default.aspx?lang=en&mlfb=3SU1401-1MC20-1CA1
Service&Support (Manuals, Certificates, Characteristics, FAQs,...)
https://support.industry.siemens.com/cs/ww/en/ps/3SU1401-1MC20-1CA1

Image database (product images, 2D dimension drawings, 3D models, device circuit diagrams, EPLAN macros, ...) http://www.automation.siemens.com/bilddb/cax_de.aspx?mlfb=3SU1401-1MC20-1CA1&lang=en









last modified: 7/26/2024 🖸